Delhi-Meerut Road, Ghaziabad

Circular

Ref.No.I.T.S-CDSR/Director-Principal/2023/125

27th May, 2023

I.T.S Centre for Dental Studies & Research, Ghaziabad is launching the **2nd Facial Esthetics Course 2023-24** in association with Centre for Facial Aesthetics Training (CFAT), New Delhi & Pskov State University, Russia.

The college is organizing a one day orientation program on 30th May, 2023 (Tuesday). The program will include lectures and demonstrations by the Course Faculty on topics like Facial Botox, Dermal Fillers and Mono & Cog Threads. The program will be conducted free of cost.

The program schedule is as follows:

Venue

Kalpana Chawla Auditorium

Time

10:00 AM to 01:00 PM

All interns have to attend this Orientation Program. All postgraduate students and faculty members who have shown their interest should take prior permission from the Head of the Department/ In-charges and ensure that the patient work/ OPD work does not suffer.

[Dr. Devi Charan Shetty]
-Director-Principal

Copy to:

Chairman Sir [By Email]
Vice Chairman Sir [By Email]
Secretary Sir [By Email]
Administrator [By Email]

All HOD's/ Concerned Members

[By Email] To ensure all the course participants of their department reach the venue on time.

Head Admissions & Customer Relations [By Email]
Asst. Registrar [By Email]
APO [By Email]
Dental Supervisor [By Email]
All students/ Participants [By Email]
Jitender Photographer [By Email]

Delhi-Meerut Road, Ghaziabad

CIRCULAR

Ref.No.I.T.S-CDSR/Principal/2022/129

29th October, 2022

I.T.S Centre for Dental Studies & Research, Ghaziabad is conducting the 6th Module of the Course on "Facial Aesthetics" in association with Center for Facial Aesthetics Training (CFAT), New Delhi.

All the concerned course participants kindly take a note and report to the venue on time.

The program schedule is as follows:

Date

2nd & 3rd November, 2022

Time

09:00 AM to 04:00 PM

Venue

Kalpana Chawla Auditorium

[Dr. Devi Charan Shetty]

Principal

Copy to:

Chairman Sir [By Email]
Vice Chairman Sir [By Email]
Secretary Sir [By Email]
Director-PG Courses [By Email]

Administrator

[By Email]

All HOD's/ Concerned Members

[By Email] To ensure all the course participants of their

department reach the venue on time.

Head Admissions & Customer Relations [By Email]

Asst. Registrar [By Email]

APO [By Email]
Dental Supervisor [By Email]
All students/ Participants [By Email]

Jitender Photographer

[By Email]

I.T.S Dental College-Ghaziabad

Department of Periodontology

Report of 1st Module of 2nd Advanced Facial Aesthetics Course 2023-24 in association with Center for Facial Aesthetics Training (CFAT), New Delhi and Novgorod University, Russia

(18-19th September, 2023)

1. General:

I.T.S Dental College, Ghaziabad conducted the 1st Module of 2nd Advanced Facial Aesthetics Course 2023-24in collaboration with Center for Facial Aesthetics Training (CFAT), NewDelhi and NovgorodUniversity, Russia on 18th & 19th September 2023 which was part of a Sixmodule course of two days each.

A circular **Ref. No. I.T.S-CDSR/Director-Principal/2023/169**Dated **16**th **September 2023** was issued for the same.

2. Objectives:

This comprehensive, course aims to prepare the participants to successfully integrated Chemical peels, Botox, Laser Hair Reduction, Dermal fillers, and other facial esthetics treatments into the practice in future.

3. About the Speakers:

The mentors for this course were highly trained and experienced members from Centerfor Facial Aesthetics Training (CFAT), New Delhi which included Dr. Shourya Sharma,

Dr. Arun Srinivasan, Dr. Yashovardhana (MD Dermatology), & their team who have vast knowledge in the field of Facial Aesthetics and are conducting such courses regularly.

4. About the Program:

- The Day 1 of the course (18th September 2023) gave a deeper understanding of esthetic evaluation, diagnosis and application of Chemical peels in facial esthetic treatment as well as how to avoid and manage adverse events.
- The Day 2 of the course(18th September 2023) included the detailed sessions on the need, application and correct Botox injection techniques.
- This was followed by thelive Demonstration and Hands-on workshopon patients for the participants on both the days.

5. Number of Participants:

1. Total No. Of Participants: 34

• Number of Post Graduate Students: 12

• Number of Interns Students: 08

Number of Participant Faculty: 04

• Number of External Participants: 10

6. Outcome:

The outcome of this robust Advanced Facial Aesthetics Course is to enhance the students and practitioners understanding of facial injectables such as Botulinum toxins & Dermal fillers. This course is designed to provide a comprehensive understanding of facial aesthetics and the skills necessary for the delivery of excellent patient care.

7. Conclusion:

Our sincere thanks to our Honorable Vice Chairman, I.T.S-The Education Group,

Shri. Arpit Chadhafor his invaluable support and for envisioning such courses for the benefit of our students and faculty also.

8. <u>List of Documents:</u>

S. No	Name of Documents
1.	Circular:- Ref. No. I.T.S-CDSR/Director-Principal/2023/169 dated 16 th September
	2023
2.	Program Schedule (Day 1 & Day 2)
3.	List of Participants
4.	Feedback Response
5.	Photographs (Including Geo-tagged Photographs)
6.	Press Release of the event

Delhi-Meerut Road, Ghaziabad

Circular

Ref.No.I.T.S-CDSR/Director-Principal/2023/169

16th September, 2023

I.T.S Centre for Dental Studies & Research, Ghaziabad is conducting the First Module of 2nd Advanced Facial Aesthetics Course in association with CFAT New Delhi and Novgorod University, Russia.

The program schedule is as follows:

Date

18th & 19th September, 2023

Venue

Kalpana Chawla Auditorium

Time

09:00 AM to 04:00 PM

All the concerned course participants kindly take a note and report to the venue on time.

[Dr. Devi Charan Shetty] Director-Principal

Copy to:

The Chairman [By Email]
The Vice Chairman [By Email]
The Secretary [By Email]
The Administrator [By Email]

All HOD's/ Faculty Members

By Emaili

[By Email] To ensure all the course participants of their department reach the venue on time

Head Admissions & Customer Relations [By Email]
Asst. Registrar [By Email]
APO [By Email]
All Students/ Participants [By Email]

Jitender Photographer

[By Email] for Geotagged Photos

2nd Advanced Facial Esthetics Course 2023 Department of Periodontology

Module I

	Module I
	Day 1- 18th September
	Chemical Peels
Dr. Yashovardhana (MD Dermatology)	Intro to Facial Aesthetics Anatomy of Skin & Hair Pigmentation cycles
Dr. Arun Srinivasan	Chemical peels 1. Intro 2. Classifications 3. Depths 4. Superficial peels 5. Clinical Protocols 6. Acne 7. Salipeel 8. Lactipeel 9. Retinol and yellow peel 10. Vit C peels Demonstrations and Hands On for all participants
D	Day 2- 19th September
	Basic Botox
Dr. Arun Srinivasan Dr. Shourya Sharma	1. Muscles of the Upper Face 2. Basics of Facial Aging 3. Botulinum the product 4. Indications and contra indications 5. NeuroPhysiologic aspects 6. Mechanism of action 7. Clinical protocols 8. Treatment of 9. Upper forehead wrinkles 10. Crows feet 11. Frown lines 12. Gummy smile 13. Post op care
	Demonstrations and Hands On for all participants

Dr. Sumit Malhotra

Head of Department

Slogy

Department of Periodontology & Oral Implantology


Course Coordinator

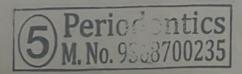
I.T.S CENTRE FOR DENTAL STUDIES & RESEARCH

Delhi - Meerut Road, Murad Nagar, Ghaziabad

DEPARTMENT OF PERIODONTOLOGY & ORAL IMPLANTOLOGY PARTICIPANT LIST OF FACIAL AESTHETICS MODULE

S. No.	Names	Designation	Contact Number	Signature (18/09/23)	Signature (19/09/23)
1	Dr. Smriti	PG OMR	7982652820	(18/09/23)	0001231
2	Dr. Shilpi Tyagi	Senior Lecturer	8619740270	lusa:	Com
3	Dr. Akshi Choudhary	Senior Lecturer	6398946459	Mush	such.
4	Dr. Shefali	Senior Lecturer	9990761867	1 Suefale	Defali
5	Dr. Abhinav Bhargava	Reader	8601110033	Aux 1.	The state of the s
6	Dr. Nancy Singh	PG Perio.	8887746772	Muse	Nany
7	Dr. Mayank	PG Perio.	7982167811	went	(Weigh).
8	Dr. Megha Sharma	PG Perio.	9891401322	negle.	wegh
9	Dr. Kirti Pal	PG Perio.	9654544526	whi.	Proh
10	Dr. Nidhi Prasad	PG Perio.	9142195599	Midle.	N'idea
11	Dr. Dhruvika Talwar	Intern	9868084981	Davi '	Den
12	Dr. Devika	Intern	935171059	de	de.
13	Dr. Pulkit	Intern	8920847805	0.	1
14	Dr. Radhika Tyagi	Intern	8826850530	Rodenst	Radhies
15	Dr. Priyansha	Intern	6388849290	Parysos.	Penyes
16	Dr. Rahul Gupta	External Participant	9716942292	Ralle.	Rabbel
17	Dr. Kartik Bajaj	External Participant	7042111700	barrik.	per hi le
18	Dr. Priyanka Garg	External Participant	9582742247	(egay	(Rgang
19	Dr. Mahek Chhabra	Intern	9760183087	Maderi	Michell
20	Dr. Adity	Intern	8271207440	Adiry	Ading
21	Dr. Anam Alam	PG Cons.	8860594164	Auani	Augus
22	Dr. Saurabh Chaudhary	External Participant	8375070770	South	Sauca
23	Dr. Vidya lyer	PG O.S.	8076104172	Vidys.	Vidy
24	Dr. Harsh Mann	External Participant	9560741128	ters	pland.
25	Dr. Roshnee Bhattacharya	External Participant	9654086915	Posher	Rosbiel
26	Dr.Sunny	External Participant	7988210003	Sur.	1
27	Dr.Rishbha	Pedo PG	9811902120	Rishbe.	Kishb
28	Dr.Shaila Sinha	Pedo PG	7001573934	Slailips	Sharry
29	Dr.Priyanka Raj	Pedo PG	9568500084	Regard	busiden
30	Dr. Varun Tyagi	External Participant	9999614310	Van.	with
31	Dr. Lengam	PG OS	6395778628	Larga.	Leng
32	Dr. Shuchi Jain	External Participant	9999424234	Salvehi	Sunger
33	Dr. Jehirul	Intern	8486271498	Telion!	Jehion.
Contract to	Dr. Meenakshi	External Participant	9999089699	Meenakshi	Meenahah





A Feedback form was shared with the participants (29 participants responded):

Heading	Excellent	Good	Average	Poor
Clarity & Understanding of the Lecture	20	8	1	-
Demonstration of Live Cases	17	12	-	-
Hands on experience on patients (Chemical Peels)	20	7	2	
Hands on experience on patients (Upper Face Botox)	20	6	3	

Observations:

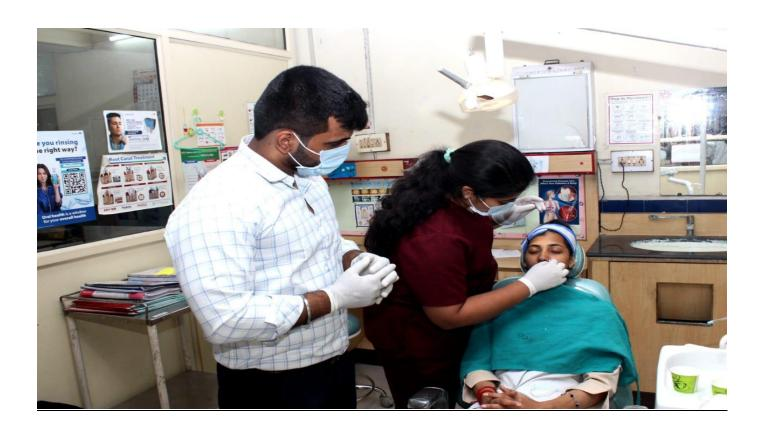
1. Lack of clarity in audio-visual at few instances during the program.

Suggestions For Improvement:

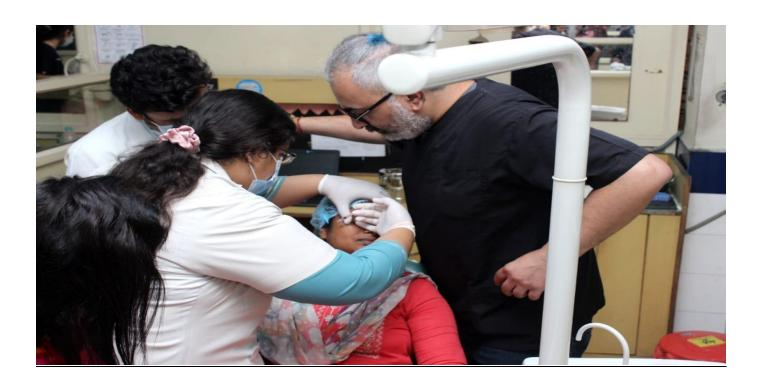
1. Longer modules with more hands on experience

Chall

Ch

































आईटीएस डेन्टल कॉलेज में दूसरे एडवांस फेशियल एस्थेटिक्स कोर्स के पहले मॉड्यूल का हुआ आयोजन







आईटीएस डेन्टल कॉलेज गाजियाबाद के पेरियोडोन्टोलॉजी विभाग द्वारा दूसरे एडवांस फेशियल एस्थेटिक्स कोर्स के इस कार्यक्रम में 34 प्रतिभागियों ने भाग लिया, जिनमें निजी दंत चिकित्सक कॉलेज के पूर्व छात्र, संस्थान के दंत चिकित्सक, एमडीएस के विद्यार्थी और

गाजियाबाद (हिन्द आत्मा)। ट्रेनिंग (सीएफएटी) और नोवगोरोड विश्वविद्यालय, रूस के सहयोग से आयोजित किया गया।

कार्यक्रम आईटीएस द एज्केशन पहले मॉडयल का आयोजन किया गया। ग्रूप के वाईस चेयरमैन अर्पित चड्डा के सहयोग से आयोजित किया गया। इसका उद्देश्य मरीजों के बीच चेहरे के सौन्दर्य चिकित्सा के बारे में जागरूकता, चेहरे के सौन्दर्य में वृद्धि एवं रोगी को समग्र कॉलेज के अध्यापक शामिल रहे। यह उपचार प्रदान करना रहा ।पाठ्यक्रम के

फेशियल ऐस्थेटिक्स चिकित्सक और अर्न्तरष्ट्रीय वक्ता, एक ट्रेनर और सेंटर फॉर फेशियल एस्थेटिक्स टेनिंग (सीएफएटी) के अध्यक्ष भी है।

कार्यक्रम के दौरान डॉ. शौर्य ने कॉस्मेटिक डेन्टिस्टी के अन्तर्गत चेहरे की संदरता को ज्यादा बढाने के लिए विभिन्न विकल्पों के बारे में सभी प्रतिभागियों को समझाया। कार्यक्रम में डॉ, अरूण श्रीनिवासन और उनकी टीम

बोटॉक्स, डर्मल फिलर्स, लेजर द्वारा बालों को कम करना. कैमिकल पील्स और अन्य फेशियल ऐस्थेटिक्स उपचार को सफलतापूर्वक एकीकृत करने के लिये तैयार करना है। इसके साथ ही डॉ. शौर्य एवं उनकी टीम ने रोगियो पर केमिकल पील्स और बोटॉक्स्स का लाईव प्रदर्शन किया। इसके बाद कोर्स सेंटर फॉर फेशियल एस्थेटिक्स गेस्ट स्पीकर डॉ. शीर्य शर्मा एक ने भी डॉ. शौर्य के सहयोगी के रूप में प्रतिभागियों ने मरीजों पर इन नवीनतम चेयरमैन अर्पित चङ्गा को धन्यवाद दिया।

अपनी-अपनी भूमिका निभायी। उपचारों को हैंड्स-ऑन किया गया। पाठ्यक्रम का उद्देश्य प्रतिभागियों को डॉ. शौर्य ने एमडीएस के विद्यार्थियों और अन्य दंत चिकित्सकों के लिये इस तरह के जानवर्धक मंच के आयोजन के लिये संस्थान को धन्यवाद दिया। कार्यक्रम के माध्यम से सभी प्रतिभागियों को सर्वश्रेष्ठ फेशियल एस्थेटिक्स उपचार के बारे में ज्ञान प्राप्त हुआ जिसके लिये सभी ने आईटीएस द एजुकेशन ग्रुप के चेयरमैन डॉ. आरपी चड्ढा तथा वाईस

आईटीएस डेन्टल कॉलेज में फेशियल एस्थेटिक्स कोर्स के मॉड्यूल का आयोजन

शाह टाइम्स संवाददाता गाजियाबाद। आई.टी.एस डेन्टल कॉलेज, गाजियाबाद के पेरियोडोन्टोलॉजी विभाग द्वारा दसरे एडवांस फेशियल एस्थेटिक्स कोर्स के पहले मॉड्यूल का आयोजन किया गया। इस कार्यक्रम में 34 प्रतिभागियों ने भाग लिया जिनमें निजी दंत चिकित्सक कॉलेज के पूर्व छात्र, संस्थान के दंत चिकित्सक, एम.डी. एस के विद्यार्थी और कॉलेज के अध्यापक शामिल थे। यह कोर्स सेंटर फॉर फेशियल एस्थेटिक्स ट्रेनिंग (सी.एफ.ए.टी) और नोवगोरोड विश्वविद्यालय, रूस के सहयोग से आयोजित किया गया था।

यह कार्यक्रम आई.टी.एस द एज्केशन ग्रुप के वाईस चेयरमैन, अर्पित चड़ा के सहयोग से आयोजित किया गया जिसका उद्देश्य मरीजों के

बीच चेहरे के सौन्दर्य चिकित्सा के बारे में जागरूकता बढाना तथा चेहरे के सौन्दर्य में वृद्धि की मांग करने वाले रोगियों की प्राथमिक वैकल्पिक लक्ष्यों को प्राप्त करना एवं रोगी को समग्र उपचार प्रदान करना है। इस पाठ्यक्रम के गेस्ट स्पीकर डॉ. शौर्य शर्मा थे जो एक फेशियल ऐस्थेटिक्स चिकित्सक साथ-साथ अर्न्तरप्टीय वक्ता भी है।

जिन्होंने फेशियल एस्थेटिक्स पर इस तरह की अनेकों कार्यशालाएं की है। वह एक ट्रेनर के साथ-साथ सेंटर फॉर फेशियल एस्थेटिक्स टेनिंग (सी.एफ.ए.टी) के अध्यक्ष भी है। कार्यक्रम के दौरान डॉ. शौर्य ने कॉस्मेटिक डेन्टिस्टी के अन्तर्गत चेहरे की सुंदरता को ज्यादा बढ़ाने के लिए विभिन्न विकल्पों के बारे में सभी प्रतिभागियों को समझाया। इस



कार्यक्रम में डॉ. अरूण श्रीनिवासन और उनकी टीम ने भी डॉ. शौर्य के सहयोगी के रूप में अपनी-अपनी भमिका निभायी। इस पाठ्यक्रम का उद्देश्य प्रतिभागियों को बोटॉक्स. डर्मल फिलर्स, लेजर द्वारा बालों को कम करना, कैमिकल पील्स और अन्य फेशियल ऐस्थेटिक्स उपचार को सफलतापूर्वक एकीकृत करने के लिये तैयार करना है। इसके साथ ही डॉ. शौर्य एवं उनकी टीम ने रोगियो पर केमिकल पील्स और बोटॉक्स्स का लाईव प्रदर्शन किया। इसके बाद प्रतिभागियों ने मरीजों पर इन नवीनतम उपचारों को हैंड्स-ऑन किया गया।

डॉ. शौर्य ने एम.डी.एस के विद्यार्थियों और अन्य दंत चिकित्सकों के लिये इस तरह के ज्ञानवर्धक मंच के आयोजन के लिये संस्थान को धन्यवाद दिया। इस कार्यक्रम के माध्यम से सभी प्रतिभागियों को सर्वश्रेष्ठ फेशियल एस्थेटिक्स उपचार के बारे में ज्ञान प्राप्त हुआ जिसके लिये सभी ने आई.टी.एस-द एजुकेशन ग्रुप के चेयरमैन डॉ. आर पी चड़ा तथा वाईस चेयरमैन अर्पित चड़ा को धन्यवाद दिया।

दगी

आई०टी०एस० डेन्टल कॉलेज में दूसरे एडवांस फेशियल एस्थेटिक्स कोर्स के पहले मॉड्यूल का आयोजन



तवैर न्यूज़ बन्दना जोशी

आई०टी०एस० गाजियाबाद। डेन्टल कॉलेज, गाजियाबाद के पेरिचोडोन्टोलॉजी विभाग द्वारा दूसरे एडवांस फेशियल एस्थेटिक्स कोर्स के पहले मॉह्यूल का आयोजन किया गया। इस कार्यऋम में 34 प्रतिभागियों ने भाग लिया जिनमें निजी दंत चिकित्सक कॉलेज के पूर्व छात्र, संस्थान के दत चिकित्सक, एमठडीठएस के विद्यार्थी और कॉलेज के अध्यापक शामिल थे। यह कोर्स सेंटर फॉर फेशियल एस्बेटिक्स टेनिंग (सीवएफवएवटीव) और नोबगोरोड विश्वविद्यालय, रूस के सहयोग से आयोजित किया गया था।

यह कार्यक्रम आई०टी०एस०-द एजुकेशन ग्रूप के वाईस चेयरमैन, आर्थित चड्डा के सहयोग से आयोजित किया गया जिसका उद्देश्य मरीजों के बीच चेहरे के सौन्दर्य चिकित्सा के बारे में जागरूकता बढ़ाना तथा चेहरे के सौन्दर्य में वृद्धि की मांग करने वाले रोगियों की प्राथमिक वैकल्पिक लक्ष्यों को प्राप्त करना एवं रोगी को समग्र उपचार प्रदान करना है।

इस पाद्यक्रम के गेस्ट स्पीकर **डॉ**0 शौर्य शर्मा थे जो एक फेशियल ऐस्थेटिक्स चिकित्सक के साथ-साथ अर्नतरक्रिय बक्ता भी है। जिन्होंने फेशियल एस्थेटिक्स पर इस तरह की अनेको कार्यशालाएं को है। वह एक ट्रेनर के साध-साध सेंटर फॉर फेशियल एस्बेटिक्स (सीराएफरायारीर) के अध्यक्ष भी है। कार्यक्रम के दौरान डॉo शीर्य ने कॉस्मेटिक डेन्टिस्ट्री के अन्तर्गत चेडरे की सुंदरता को ज्यादा बढाने के निए विभिन्न विकल्पों के बारे में सभी प्रतिभागियों को समझाया। इस कार्यक्रम में डॉ० अरूण श्रीनिवासन और उनकी टीम ने भी डॉ0 शीर्य के सहयोगी के रूप में अपनी-अपनी धुमिका निभागी।

इस पाठ्यक्रम का उद्देश्य प्रतिभागियों को बोटॉक्स, डर्मल फिलसें, लेजर द्वारा बालों की कम करना, कैमिकल पॉल्स और अन्य फेशियल ऐस्बेटिक्स उपचार को सफलतापूर्वक एकीकृत करने के लिये तैयार करना है।

इसके साथ ही ठाँ० शीर्य एवं उनको टीम ने रोगियो पर केमिकल पील्स और बोटॉक्स्स का लाईव प्रदर्शन किया। इसके बाद प्रतिभागियों ने मरीबों पर इन नवीनतम उपचारों को हैंद्स-औन किया गया। ठाँ० शीर्य ने एम0डी०एस० के विद्यार्थियों और अन्य देत चिकित्सकों के लिये इस तरह के ज्ञानवर्धक मंत्र के आयोजन के लिये संस्थान को धन्यवाद दिया।

इस कार्यक्रम के माध्यम से सभी
प्रतिभागियों को सर्वश्रेष्ठ फेशियल
एस्थेटिक्स उपचार के बारे में ज्ञान प्राप्त
हुआ जिसके लिये सभी ने
आई०टी०एस०-द एजुकेशन गरुप के
चेयरमैन डॉ० आर०पी० चङ्का तथा
वाइंस चेयरमैन ऑपंत चङ्का को
धन्यवाद दिया।

आईटीएस डेंटल कॉलेज में दूसरे एडवांस फेशियल एस्थेटिक्स कोर्स के पहले मॉड्यूल का आयोजन

गेस्ट स्पीकर डॉ शौर्य शर्मा ने रोगियो पर केमिकल पील्स और बोटॉक्स्स का दिया लाईव प्रदर्शन

गाजियाबाद (उदय भूमि ब्यूरो)। दिल्ली मेरठ रोड़ स्थित आईटीएस डेंटल कॉलेज मुरादनगर के पेरियोडोन्टोलॉजी विभाग द्वारा दूसरे एडवांस फेशियल एस्थेटिक्स कोर्स के पहले मॉड्यूल का बुधवार को आयोजन किया गया। इस कार्यक्रम में 34 प्रतिभागियों ने भाग लिया, जिनमें निजी दंत चिकित्सक कॉलेज के पूर्व छात्र, संस्थान के दंत चिकित्सक, एमडीएस के विद्यार्थी और कॉलेज के अध्यापक शामिल थे। यह कोर्स संटर फॉर फेशियल एस्थेटिक्स ट्रेनिंग (सीएफएटी) और नोवगोरोड विश्वविद्यालय, रूस के सहयोग से आयोजित किया गया था।

जानाजाता निवस पता विशेष विष विशेष व



के सौन्दर्य में वृद्धि की मांग करने वाले रोगियों की प्राथमिक वैकल्पिक लक्ष्यों को प्राप्त करना एवं रोगी को समग्र अपचार प्रदान करना है। इस पाट्यक्रम के गेस्ट स्पीकर डॉ शौर्य शर्मा थे। जो एक फेशियल ऐस्थेटिक्स चिकित्सक के साथ-साथ अंतर्राष्ट्रीय वक्ता भी है। जिन्होंने फेशियल एस्थेटिक्स पर इस तरह की अनेकों कार्यक्षालाएं की है। वह एक ट्रेनर के साथ-साथ सेंटर फॉर फेशियल एस्थेटिक्स ट्रेनिंग (सीएफएटी) के अध्यक्ष भी है। कार्यक्रम के दौरान डॉ शौर्य ने कॉस्सेटिक डेन्टिस्ट्री के अन्तर्गत

चेहरे की सुंदरता को ज्यादा बढ़ाने के लिए विभिन्न विकल्पों के बारे में सभी प्रतिभागियों को समझाया। इस कार्यक्रम में डॉ अरुण श्रीनिवासन और उनकी टीम ने भी डॉ शौर्य के सहयोगी के रूप में अपनी-अपनी भूमिका निभायी। इस पाट्यक्रम का उद्देश्य प्रतिभागियों को बोटॉक्स, डर्मल फिलर्स, लेजर द्वारा बालों को कम करना, केमिकल पील्स और अन्य फेशियल ऐस्थेटिक्स उपचार को सफलतापूर्वक एकिकृत करने के लिए तैयार करना है। इसके साथ ही डॉ शौर्य एवं उनकी टीम ने रोगियो पर केमिकल पील्स और बोटॉक्सर का

लाईव प्रदर्शन किया। इसके बाद प्रतिभागियों ने मरीजों पर इन नवीनतम उपचारों को हैंड्स-ऑन किया गया। डाँ० शौर्थ ने एमडीएस के विद्यार्थियों और अन्य दंत चिकित्सकों के लिये इस तरह के ज्ञानवर्धक मंच के आयोजन के लिये संस्थान को धन्यवाद दिया। इस कार्यक्रम के माध्यम से सभी प्रतिभागियों को सर्वश्रेष्ठ फेशियल एस्थेटिक्स उपचार के बारे में ज्ञान प्राप्त हुआ जिसके लिये सभी ने आईटीएस-द एजुकेशन ग्रुप के चेयरमैन डाँ आरपी चड्ढा को धन्यवाद दिया।

आईटीएस डेंटल कॉलेज में दूसरे एडवांस फेशियल एस्थेटिक्स कोर्स के पहले मॉड्यूल का आयोजन

गेस्ट स्पीकर डॉ शौर्य शर्मा ने रोगियो पर केमिकल पील्स और बोटॉक्स्स का दिया लाईव प्रदर्शन

गज केसरी युग

गाजियाबाद। दिल्ली मेरठ रोड़ स्थित आईटीएस डेंटल कॉलेज मरादनगर के पेरियोडोन्टोलॉजी विभाग द्वारा दुसरे एडवांस फेशियल एस्थेटिक्स कोर्स के पहले माँड्यूल का बुधवार को आयोजन किया गया। इस कार्यक्रम में 34 प्रतिभागियों ने भाग लिया, जिनमें निजी दंत चिकित्सक कॉलोज के पूर्व छात्र, संस्थान के दंत चिकित्सक, एमडीएस के विद्यार्थी और कॉलेज के अध्यापक शामिल थे। यह कोर्स सेंटर फॉर फेशियल एस्थेटिक्स टेनिंग (सीएफएटी) और नोवगोरोड विश्वविद्यालय, रूस के सहयोग से आयोजित किया गया था।

यह कार्यक्रम आईटीएस-द एजुकेशन ग्रुप के वाईस चेयरमैन, अर्पित चङ्का के सहयोग से आयोजित किया गया।



जिसका उद्देश्य मरीजों के बीच चेहरे के सौन्दर्य चिकित्सा के बारे में जागरूकता बढ़ाना तथा चेहरे के सौन्दर्य में वद्धि की मांग करने वाले रोगियों की प्राथमिक वैकल्पिक लक्ष्यों को प्राप्त करना एवं रोगी को समग्र उपचार प्रदान करना है। इस पाठयक्रम के गेस्ट स्पीकर डॉ शौर्य शर्मा थे। जो

एक फेशियल ऐस्थेटिक्स चिकित्सक के साथ-साथ अंतर्राष्टीय वक्ता भी है। जिन्होंने फेशियल एस्थेटिक्स पर इस तरह की अनेकों कार्यशालाएं की है। वह एक ट्रेनर के साथ-साथ सेंटर फॉर एस्थेटिक्स फेशियल (सीएफएटी) के अध्यक्ष भी है। कार्यक्रम के दौरान डॉ शौर्य ने



कॉस्मेटिक डेन्टिस्टी के अन्तर्गत चेहरे की संदरता को ज्यादा बढ़ाने के लिए विभिन्न विकल्पों के बारे में सभी प्रतिभागियों को समझाया। इस कार्यक्रम में डॉ अरूण श्रीनिवासन और उनकी टीम ने भी डॉ शौर्य के सहयोगी के रूप में अपनी-अपनी भूमिका निभायी। इस पाठ्यक्रम का उद्देश्य प्रतिभागियों को बोटॉक्स, डर्मल फिलर्स, लेज? द्वारा बालों को कम करना, कैमिकल पील्स और अन्य फेशियल ऐस्थेटिक्स उपचार को सफलतापूर्वक एकीकृत करने के लिए तैयार करना है।इसके साथ ही डॉ शौर्य एवं उनकी टीम ने रोगियो पर केमिकल पील्स और बोटॉक्स्स का लाईब प्रदर्शन किया। इसके बाद प्रतिभागियों ने मरीजों पर इन नवीनतम उपचारों को हैं इस-ऑन किया गया। डॉ0 शौर्य ने एमडीएस के विद्यार्थियों और अन्य दंत चिकित्सकों के लिये इस तरह के ज्ञानवर्धक मंच के आयोजन के लिये संस्थान को धन्यवाद दिया। इस कार्यक्रम के माध्यम से सभी प्रतिभागियों को सर्वश्रेष्ठ फेशियल एस्थेटिक्स उपचार के बारे में ज्ञान प्राप्त हुआ जिसके लिये सभी ने आईटीएस-द एजकेशन ग्रप के चेयरमैन डॉ आरपी चड्डा तथा वाईस चेयरमैन अर्पित चड्डा को धन्यवाद दिया।

आईटीएस डेन्टल कॉलेज में दूसरे एडवांस फेशियल एस्थेटिक्स कोर्स के पहले मॉड्यूल का आयोजन

बुलन्द संदेश ब्यूरो

मरादनगर। दिल्ली मेरठ रोड पर असालत नगर के निकट स्थित आईटीएस डेन्टल कॉलेज के पेरियोडोन्टोलॉजी विभाग द्वारा दसरे एडवांस फेशियल एस्थेटिक्स कोर्स के पहले मॉडयल का आयोजन किया गया। इस कार्यक्रम में 34 प्रतिभागियों ने भाग लिया जिनमें निजी दंत चिकित्सक कॉलेज के पूर्व छात्र, संस्थान के दंत चिकित्सक, एमडीएस के विद्यार्थी और कॉलेज के अध्यापक शामिल थे। यह कोर्स सेंटर फॉर फेशियल एस्थेटिक्स ट्रेनिंग (सीएफएटी) और नोवगोरोड विश्वविद्यालय, रूस के सहयोग से आयोजित किया गया था। यह कार्यक्रम आईटीएस-द एजुकेशन ग्रुप के वाईस चेयरमैन, अर्पित चड्डा के सहयोग से आयोजित किया गया। जिसका उद्देश्य मरीजों के बीच चेहरे के सौन्दर्य चिकित्सा के बारे में जागरूकता बढाना तथा चेहरे के सौन्दर्य में कार्यक्रम में डाँ० अरूण श्रीनिवासन और फेशियल ऐस्थेटिक्स उपचार

इस पाठ्यक्रम के गेस्ट स्पीकर डॉ० शीर्य शर्मा थे जो एक फेशियल ऐस्थेटिक्स चिकित्सक के साथ-साथ अर्न्तरष्टीय वक्ता भी है। जिन्होंने फेशियल एस्थेटिक्स पर इस तरह की अनेकों कार्यशालाएं की है। वह एक ट्रेनर के साथ-साथ सेंटर फॉर फेशियल एस्थेटिक्स टेनिंग (सीएफएटी) के अध्यक्ष भी है। कार्यक्रम के दौरान डाँ० शौर्य ने कॉस्मेटिक डेन्टिस्टी के अन्तर्गत चेहरे की सुंदरता को

वृद्धि की मांग करने वाले रोगियों की उनकी टीम ने भी डॉC शौर्य के सहयोगी के सफलतापूर्वक एकीकृत करने के लिये तैयार एवं रोगी को समग्र उपचार प्रदान करना है। पाठयक्रम का उद्देश्य प्रतिभागियों को उनकी टीम ने रोगियो पर केमिकल पील्स



ज्यादा बढाने के लिए विभिन्न विकल्पों के बोटॉक्स, डर्मल फिलर्स, लेजर द्वारा बालों बारे में सभी प्रतिभागियों को समझाया। इस को कम करना, कैमिकल पील्स और अन्य

प्राथमिक वैकल्पिक लक्ष्यों को प्राप्त करना रूप में अपनी-अपनी भूमिका निभावी। इस करना है। इसके साथ ही डाँ० शौर्य एवं

और बोटॉक्स्स का लाईव प्रदर्शन किया। इसके बाद प्रतिभागियों ने मरीजों पर इन नवीनतम उपचारों को हैंडस-ऑन किया गया। डॉ० शौर्य ने एमडीएस के विद्यार्थियों और अन्य दंत चिकित्सकों के लिये इस तरह के ज्ञानवर्धक मंच के आयोजन के लिये संस्थान को धन्यवाद दिया। इस कार्यक्रम के माध्यम से सभी प्रतिभागियों सर्वश्रेष्ठ एस्थेटिक्स उपचार के बारे में ज्ञान प्राप्त हुआ जिसके लिये

सभी ने आईटीएस-द एजुकेशन ग्रुप के चेयरमैन डाॅ० आरपी चड्डा तथा वाईस चेयरमैन श्री अर्पित चड़ा को धन्यवाद दिया।

जन सागर टुडे (सं)

मरादनगर। आई.टी.एस. डेन्टल कॉलेज, गाजियाबाद के पेरियोडोन्टोलॉजी विभाग द्वारा एडवांस फेशियल एस्थेटिक्स कोर्स के पहले मॉड्यूल का आयोजन किया गया। इस कार्यक्रम में 34 प्रतिभागियों ने भाग लिया जिनमें निजी दंत चिकित्सक कॉलेज के पर्व छात्र. संस्थान के दंत चिकित्सक, एम.डी.एस के विद्यार्थी और कॉलेज के अध्यापक शामिल थे। यह कोर्स सेंटर फॉर फेशियल एस्थेटिक्स (सी.एफ.ए.टी.) और नोवगोरोड विश्वविद्यालय, रूस के सहयोग से आयोजित किया गया था।

यह कार्यक्रम आई.टी.एस.-द एजुकेशन ग्रुप के वाईस चेयरमैन, अर्पित चड्डा के सहयोग से आयोजित किया गया जिसका उद्देश्य मरीजों के बीच चेहरे के सौन्दर्य चिकित्सा के बारे में



जागरूकता बढ़ाना तथा चेहरे के सौन्दर्य में वृद्धि की मांग करने वाले रोगियों की प्राथमिक वैकल्पिक लक्ष्यों को प्राप्त करना एवं रोगी को समग्र उपचार प्रदान करना है।

इस पाठ्यक्रम के गेस्ट स्पीकर डॉ. शौर्य शर्मा थे जो एक फेशियल ऐस्थेटिक्स चिकित्सक के साथ-साथ अन्तर्रष्ट्रीय वक्ता भी हैं। जिन्होंने फेशियल एस्थेटिक्स पर इस तरह की अनेकों कार्यशालाएं की है। वह एक ट्रेनर के साथ-साथ सेंटर फॉर फेशियल एस्थेटिक्स ट्रेनिंग (सी.एफ.ए.टी.) के अध्यक्ष भी है। कार्यक्रम के दौरान डॉ. शौर्य ने कॉस्मेटिक डेन्टिस्ट्री के अन्तर्गत चेहरे की सुंदरता को ज्यादा बढ़ाने के लिए विभिन्न विकल्पों के बारे में सभी प्रतिभागियों को समझाया।

इस कार्यक्रम में डॉ. अरूण श्रीनिवासन और उनकी टीम ने भी डॉ. शौर्य के सहयोगी के रूप में अपनी-अपनी भूमिका निभायी। इस पाठ्यक्रम का उद्देश्य



प्रतिभागियों को बोटॉक्स, डर्मल फिलर्स, लेजर द्वारा बालों को कम करना, कैमिकल पील्स और अन्य फेशियल ऐस्थेटिक्स उपचार को सफलतापूर्वक एकीकृत करने के लिये तैयार करना है।

इसके साथ ही डॉ. शौर्य एवं उनकी टीम ने रोगियो पर केमिकल पील्स और बोटॉक्स्स का लाईव प्रदर्शन किया। इसके बाद प्रतिभागियों ने मरीजों पर इन नवीनतम उपचारों को हैं इस-ऑन किया गया। डॉ. शौर्य ने एम.डी.एस. के विद्यार्थियों और अन्य दंत चिकित्सकों के लिये इस तरह के ज्ञानवर्धक मंच के आयोजन के लिये संस्थान को धन्यवाद दिया।

हि

के

क्षे

इस कार्यक्रम के माध्यम से सभी प्रतिभागियों को सर्वश्रेष्ठ फेशियल एस्थेटिक्स उपचार के बारे में ज्ञान प्राप्त हुआ जिसके लिये सभी ने आई.टी.एस.-द एजुकेशन ग्रुप के चेयरमैन डॉ. आर.पी. चड्डा तथा वाईस चेयरमैन अर्पित चड्डा को धन्यवाद दिया।

आईटी एस डेन्टल कॉलेज में ढूसरे एडवांस फेशियल एस्थेटिक्स कोर्स के पहले मॉड्यूल का आयोजन

कृष्ण उजाला संवाददाता गाजियाबाद। आई टी एस डेन्टल कॉलेज, गाजियाबाद के पेरियोडोन्टोलॉर्जी विभाग द्वारा दूसरे एडवांस फेशियल एस्थेटिक्स कोर्से के पहले मॉड्यूल का आयोजन किया गया। इस कार्यक्रम में 34 प्रतिभागियों ने भाग लिया जिनमें निजी दंत चिकित्सक कॉलेज के पूर्व छात्र, संस्थान के दंत चिकित्सक, एम.डी.एस के विद्यार्थी और कॉलेज के अध्यापक शामिल थे। यह कोर्स सेंटर फॉर एस्थेटिक्स (सी.एफ.ए.टी) और नोवगोरोड विश्वविद्यालय, रूस के सहयोग से आयोजित किया गया था। यह कार्यक्रम आई.टी.एस.-द एजुकेशन ग्रुप के वाईस चेयरमैन, श्री अर्पित चड्डा के सहयोग से आयोजित किया गया जिसका उद्देश्य मरीजों के बीच चेहरे के सौन्दर्य चिकित्सा के बारे में जागरूकता बढ़ाना तथा चेहरे के सौन्दर्य में वृद्धि की मांग करने वाले रोगियों की प्राथमिक वैकल्पिक लक्ष्यों को प्राप्त करना एवं रोगी को समग्र उपचार प्रदान करना है।

इस पाट्यक्रम के गेस्ट स्पीकर डॉ. शौर्य शर्मा थे जो एक फेशियल ऐस्थेटिक्स चिकित्सक के साथ-साथ अर्न्तरष्ट्रीय वक्ता भी है। जिन्होंने फेशियल एस्थेटिक्स पर इस तरह की अनेकों कार्यशालाएं की है। वह एक ट्रेनर के साथ-साथ सेंटर फॉर फेशियल एस्थेटिक्स ट्रेनिंग (सी.एफ.ए.टी.) के अध्यक्ष भी है। कार्यक्रम के दौरान डॉ. शौर्य ने कॉस्मेटिक डेन्टिस्ट्री के अन्तर्गत चेहरे की सुंदरता को ज्यादा बढ़ाने के लिए विभिन्न विकल्पों के बारे में सभी



प्रतिभागियों को समझाया।

इस कार्यक्रम में डा. अरूण श्रीनिवासन और उनकी टीम ने भी डॉ. शौर्य के सहयोगी के रूप में अपनी-अपनी भूमिका निभायी। इस पाट्यक्रम का उद्देश्य प्रतिभागियों को बोटॉक्स, डर्मल फिलर्स, लेजर द्वारा बालों को कम करना, कैमिकल पील्स और अन्य फेशियल ऐस्थेटिक्स उपचार को सफलतापूर्वक एकीकृत करने के लिये तैयार करना है। इसके साथ ही डॉ. शौर्य एवं उनकी टीम ने रोगियो पर केमिकल पील्स और बोटॉक्स्स का लाईव प्रदर्शन पर इन नवीनतम उपचारों को हैंड्स-ऑन किया गया। डॉ. शौर्य ने एम.डी.एस. के विद्यार्थियों और अन्य दंत चिकित्सकों के लिये इस तरह के ज्ञानवर्धक मंच के आयोजन के लिये संस्थान को धन्यवाद दिया।

इस कार्यक्रम के माध्यम से सभी प्रतिभागियों को सर्वश्रेष्ठ फेशियल एस्थेटिक्स उपचार के बारे में ज्ञान प्राप्त हुआ जिसके लिये सभी ने आई.टी.एस.-द एजुकेशन ग्रुप के चेयरमैन डॉ.आर.पी. चड्ढा तथा वाईस चेयरमैन श्री अर्पित चड्ढा को धन्यवाद दिया।

Delhi-Meerut Road, Ghaziabad

Circular

Ref.No.I.T.S-CDSR/Director-Principal/2023/033

25th January, 2023

I.T.S Centre for Dental Studies & Research, Murad Nagar is conducting the 1st Module of the 7th Comprehensive Oral Implantology Course 2022-23 in collaboration with University of Barcelona, Spain and GMI Implants Spain.

All the concerned course participants kindly take a note and report to the venue on time.

The program schedule is as follows:

Date

28th January, 3rd & 4th February, 2023

Time :

09:00 AM to 03:00 PM

Venue

Kalpana Chawla Auditorium

[Dr. Devi Charan Shetty] Director-Principal

Copy to:

Chairman Sir [By Email]
Vice Chairman Sir [By Email]
Secretary Sir [By Email]
Administrator [By Email]

All HOD's/ Faculty Members

[By Email] To ensure all the course participants of their department reach the venue on time.

Head Admissions & Customer Relations [By Email]
Asst. Registrar [By Email]
APO [By Email]
All Students [By Email]
Jitender Photographer [By Email]

Delhi-Meerut Road, Ghaziabad

Circular

Ref.No.I.T.S-CDSR/Director-Principal/2023/103

24th April, 2023

I.T.S Centre for Dental Studies & Research, Murad Nagar is conducting the 3rd Module of the 7th Comprehensive Oral Implantology Course 2022-23 in collaboration with University of Barcelona, Spain and GMI Implants Spain.

All the concerned course participants kindly take a note and report to the venue on time.

The program schedule is as follows:

Date

26th, 28th & 29th April, 2023

Time

09:00 AM to 03:00 PM

Venue

Kalpana Chawla Auditorium

[Dr. Devi Charan Shetty]

Director-Principal

Copy to:

Chairman Sir

[By Email]

Vice Chairman Sir

[By Email]

Secretary Sir

[By Email]

Administrator

[By Email]

All HOD's/ Faculty Members

[By Email] To ensure all the course participants of their department reach

the venue on time.

Head Admissions & Customer Relations

[By Email]

Asst. Registrar

[By Email]

APO

[By Email]

All Students

[By Email]

Jitender Photographer

[By Email] For Geotagged photos

Delhi-Meerut Road, Ghaziabad

Circular

Ref.No.I.T.S-CDSR/Director-Principal/2023/137

26th June, 2023

I.T.S Centre for Dental Studies & Research, Murad Nagar is conducting the 4th Module of the 7th Comprehensive Oral Implantology Course 2022-23 in collaboration with University of Barcelona, Spain and GMI Implants Spain.

All the concerned course participants kindly take a note and report to the venue on time.

The program schedule is as follows:

Date : 28th, 30th June & 1st July, 2023

Time : 09:00 AM to 03:00 PM Venue : Kalpana Chawla Auditorium

[Dr. Devi Charan Shetty] Director-Principal

Copy to:

Chairman Sir[By Email]Vice Chairman Sir[By Email]Secretary Sir[By Email]Administrator[By Email]

All HOD's/ Faculty Members [By Email] To ensure all the course participants of their department reach the venue on time.

Head Admissions & Customer Relations [By Email]
Asst. Registrar [By Email]
APO [By Email]
All Students [By Email]

Jitender Photographer [By Email] For Geotagged photos

First Module of 7th Comprehensive Oral Implantology Course 2023 Report

"Under the guidance of our honorable Vice Chairman, I.T.S-The Education Group, Mr Arpit Chadha, I.T.S Centre for Dental Studies & Research, Murad Nagar conducted the 1st Module of the 7th Comprehensive Oral Implantology Course 2022-23 in collaboration with University of Barcelona, Spain and GMI Implants Spain on 28th January and 3rd and 4th February 2023.

The course was redesigned for comprehensive learning with special focus on practical workshops, demonstrations and hands on teaching. The course saw enthusiastic delegate participation with a total of 49 participants enrolling for the course. The course participants included Interns, Post graduates & Faculty members from all dental specialities and external delegates from NCR.

Dr Basant Gupta, a renowned Prosthodontist and Implantologist from Jaipur, visited the institute to share his clinical experience, skills & knowledge with all the course participants.

The module consisted of introduction to the world of Implantology by the guest speaker. He introduced the GMI Frontier system (Spain) to all the course participants and performed a live Surgical Demonstration for all the delegates.

The first Module comprised of extensive lectures, clinical case discussions, multiple live surgical demonstrations and hands on session of CBCT and implant simulation software followed by Implant placement in dummy mandibles & live surgeries. The course participants will be placing Dental Implants and restoring the implants under the guidance of Course Faculty during the entire duration of the course

We are grateful to our honorable Vice Chairman Mr Arpit Chadha for envisioning such an exhaustive Oral Implantology course for the benefit of our Undergraduate and Postgraduate students.

A Feedback form was shared with the participants (49 participants responded)

Heading	Excellent	Good	Average	Poor
Clarity & Understanding of the	34	15	0	0
Lecture				
Demonstration of Live Surgery	33	16	0	0
Hands on Osteotomy on Dummy	29	15	5	0
mandible				
Hands On – CBCT workshop	37	11	1	0

Observations:

- 1. Lack of clarity in audio-visual at few instances during the program.
- 2. Insufficient numbers of Dummy models and kits

Suggestions For Improvement:

- 1. Getting the Audio-Visual wiring/equipment checked and changed and procuring a good quality camera for projection of intra oral procedures.
- 2. Better dummy models including maxillary models
- 3. Increased duration of CBCT workshop

I.T.S CENTRE FOR DENTAL STUDIES & RESEARCH Delhi – Meerut Road, Muradnagar, Ghaziabad

Second Module of 7th Advanced Oral Implantology Course 2023 Report

"Under the guidance of our Hon'ble Vice Chairman, I.T.S-The Education Group, Mr Arpit Chadha, I.T.S Centre for Dental Studies & Research, Murad Nagar conducted the 2nd Module of the 7th Advanced Oral Implantology Course 2022-23 in collaboration with University of Barcelona, Spain and GMI Implants, Spain on 9th – 11th March 2023.

The course was redesigned for comprehensive learning with special focus on practical workshops, demonstrations and hands on teaching. The course saw enthusiastic delegate participation with a total of 49 participants enrolling for the course. The course participants included Interns, Post graduates & Faculty members from all dental specialities and external delegates from NCR.

Dr Abhishek Bhardwaj, a renowned Oral Surgeon and Implantologist from Delhi, visited the institute to share his clinical experience, skills & knowledge with all the course participants. The module consisted of comprehensive lecture on Implant Site Development by the guest speaker. He talked about various types of bone grafts and membranes used in implantology to all the course participants and performed a live Surgical Demonstration for all the delegates.

The Second Module comprised of extensive lectures, live surgical demonstration, clinical case discussions, demonstration of implant prosthetic components, and hands on sessions of various Suturing techniques and Implant treatment planning for all the participants. The course participants will be placing Dental Implants and restoring the implants under the guidance of Course Faculty during the entire duration of the course.

We are grateful to our hon'ble Vice Chairman Mr Arpit Chadha for envisioning such an exhaustive Oral Implantology course for the benefit of our Undergraduate and Postgraduate students.

A Feedback form was shared with the participants (48 participants responded):

Heading	Excellent	Good	Average	Poor
Clarity & Understanding of the	32	14	2	-
Lecture				
Demonstration of Live Surgery	32	16	-	-
Hands-on cum Demo on Implant	29	18	1	-
Prosthetic components				
Workshop on treatment planning	24	23	1	-
Hands-on for suturing techniques	40	8	-	-

Observations:

- 1. Lack of clarity in audio-visual at few instances during the program.
- 2. Suction was not working properly during surgical case demonstration.
- 3. Insufficient numbers of Dummy models and kits.

Suggestions For Improvement:

- 1. Getting the Audio-Visual wiring/equipment checked and changed and procuring a good quality camera for projection of intra oral procedures.
- 2. A stand-by surgical suction can be kept during the surgical demonstration.
- 3. Better dummy models including maxillary models for better exposure of participants.

IMPLANT MODULE 7TH COMPREHENSIVE





I.T.S CENTRE FOR DENTAL STUDIES & RESEARCH

Delhi-Meerut Road, Ghaziabad

REPORT ON

BASIC LIFE SUPPORT WORKSHOP "10th-11th April 2023"

ORGANISED BY

General

Workshop on Basic Life support was organized in association with American Heart Association on 10th -11th April. The program had participation 40 individuals. The program was held in Lecture theatre-2.

Objective

1. The objective of the celebration was to educate the BDS and MDS students about the correct technique and assessment skills for providing basic life support.

About the Celebration

- 1. The program began with basic lecture about the importance of knowledge of basic life support
- 2. This was followed by a video and practical demonstration of correct technique of
- 3. The attendees then practiced on dummies
- 4. Demonstration followed by practical exercise on the full basic life support exercise including CPR, use of Automatic external defibrillator was done
- 5. CPR and AED in infants was also demonstrated.
- 6. The attendees were then given a Multiple choice question to assess their skills followed by a practical examination

Attendees

1. BDS and MDS Students of the Dental College

Demonstration Content

- Demonstration of Correct CPR technique on adults and infants
- Demonstration of one operator, 2 operator and 3 operation technique for CPR and Automatic external defibrillator.

Outcome

The attendees gained better knowledge of the assessment and technique for basic life support.

Conclusion

 The attendees learnt about the scenario assessment and technique for basic life support.

Delhi-Meerut Road, Ghaziabad

List of Attendance for BLS Workshop

10th & 11th April, 2023

Day-1

Dated: 10.04.2023

S.No.	Faculty Name	Department	Signature
1	Dr. Anuradha Yadav	Oral Medicine	Amrgedha
2	Dr. Shefali	Oral Pathology	College
		P.G Students	
S.No.	P.G's Name	Department	Signature
1	Dr. Qazi Saba	Oral Medicine	Car.
2	Dr. Sylvia Waikhom	Oral Medicine	Solia Waikhom
3	Dr. Achom Uma Devi	Oral Medicine	Alhone Una.
4	Dr. Aayushi S Chirania	Oral Surgery	Art
5	Dr. Debleena Sarkar	Oral Surgery	Debleenfinker
6	Dr. Mohd. Akmal	Oral Surgery	Almal
7	Dr. Sania Khalid	Oral Surgery	Comie
8	Dr. Vidya Iyer	Oral Surgery	Viduo
9 .	Dr. Kopal Singh	Pediatric Dentistry	KOST
10	Dr. Nancy Priya Saharia	Pediatric Dentistry	Dany.
11	Dr. Priyanka Raj	Pediatric Dentistry	huisants
12	Dr. Shailja Sinha	Pediatric Dentistry	chails.
13	Dr. Shantam Gupta	Pediatric Dentistry	Shoult.
14	Dr. Prachi Mehra	Orthodontics	brailie helice.
15	Dr. Prachee Rishi	Orthodontics	Pracha
16	Dr. Prachi Saraswat	Orthodontics	Prachi.
17	Dr. Shanvi Kumari	Oral Pathology	ABSENT
18	Dr. Swati Mishra	Oral Pathology Consewable	Southister

Delhi-Meerut Road, Ghaziabad

<u>List of Attendance for BLS Workshop</u> <u>10th & 11th April, 2023</u>

Day-2 Dated: 11.04.2023

S.No.	Faculty Name	Department	Signature
1	Dr. Diksha Bhat	Pediatric Dentistry	what.
2	Dr. Abhinav Bhargava	Public Health Dentistry	Jim.11/4
3	Dr. Rishi Rath	Pharmacology	Pho-
4	Dr. Ashish Behl	Physiology	Acel
5	Dr. Sarvajeet Singh	Pathology	Jen
6	Dr. Akhil Manocha	Public Health Dentistry	Jun-2 1714
+	10 mone P	.G Students	
S.No.	P.G's Name	Department	Signature
7	Dr. Meha Singh	Pediatric Dentistry	Meha
8	Dr. Priyanka	Pediatric Dentistry	Drugonice
9	Dr. Ketki Kashyap	Pediatric Dentistry	1
10	Dr. Aastha Jha	Pediatric Dentistry	Austha
11	Dr. Himani Yadav	Pediatric Dentistry	Aastha timani.
12	Dr. Sejal Vasa	Pediatric Dentistry	
13	Dr. Bazila Malik	Consrvative	Bath
14	Dr. Geetanjali Gupta	Consrvative	Carl
15	Dr. Lubna Hassan	Consrvative	hubellassa
16	Dr. Rukhsar Siddiqu	Consrvative	12 diau
17	Dr. Anam Alam	Consrvative	and .
18	Dr. Kirti Jain	Public Health Dentistry	dilla
19	Dr. Hiba Chuadhary	Public Health Dentistry	Liba
20	Dr. Shanvi Kumari	Oral Pathology	Shami
		Intern	
21	Karan Rastogi	Intern	G.







I.T.S- Centre for Dental Studies & Research, Ghaziabad

Department of Oral and Maxillofacial Surgery

A Report on Cleftathon Programme 2023

Dr Krishnamurthy B and Dr Pritham N. Shetty

Cleft Lip and Palate

26th & 27th June, 2023

General

CDE Programme was organized in Kalpana Chawla Auditorium at I.T.S Centre for Dental Studies & Research, Ghaziabad on Monday and Tuesday, 26th and 27thJune 2023. A brochure was published for the sameon16.06.2023.

Objective

The objective of this comprehensive program was to enhance the theoretical knowledge of the students and faculty members about cleft lip and palate through didactic lectures and to upskill the students and faculty members with the surgical management for the same through live surgical relays.

About the Speakers

- DR. KRISHNAMURTHY B.: He has done his MBBS from Kasturba Medical College in Manipal. BDS from Govt Dental College Bangalore. MDS-OMFS from Kasturba Medical College in Manipal initially, and later on in the United Kingdom. He has specialised in the discipline of Cleft Lip, Palate & Cranio-Facial Anomalies and runs a Cleft Palate Centre at the Bhagwan Mahaveer Jain Hospital Bangalore.
- **Dr. PRITHAM N. SHETTY:** He has done his BDS from SDM college Dharwad. MDS-OMFS from SDM College Dharwad. in India and M.O.M.R.C.P.S. from the Royal college of Surgeons Glasgow. He has specialised in the discipline of Cleft Lip Palate Cranio-Facial Anomalies and is a consultant in Cleft Palate Centre at the Bhagwan Mahaveer Jain Hospital Bangalore.

Attendees

The following is the summary of attendees for the programme:

Total Participants – 84 (outside delegates: 43, Inhouse delegates:41)

Invited Guest – 2

Total attendees - 86

A) Total Students who attended the program

Offline-84

B) Total Faculty who attended the program:

Offline-8

DAY 1

Lecture Content

Dr. Krishnamurthy B explained the intricacies of surgical management of cleft lip with lecture and recorded video demonstration.

Dr. Pritham Shetty gave a deep insight about the surgical management of cleft palate in his interactive session.

Live Surgery: A live interactive lip revision surgery was relayed to the audience.

DAY 2

Lecture Content

Dr. Krishnamurthy B explained the surgical management of alveolar bone grafting.

Dr. Pritham Shetty discussed the orthodontic consideration of alveolar bone grafting.

<u>Live Surgery:</u> A live interactive secondary alveolar bone grafting was relayed to the audience.

Outcome

- The students were able to understand the surgical anatomy and management of cleft lip and palate.
- The students were also familiarized with the surgical technique through the live surgical demonstration.

Conclusion

The lecture was concluded with a felicitation by presenting a memento and a vote of thanks for Dr. Krishnamurthy B. and Dr. Pritham N. Shetty.

List of Documents

S.NO	Name of Document
2.	A Detailed program Brochure
3.	Attendance Sheet
4.	Photographs

REGISTRATIONS

S.No.	NAME	COLLEGE	DESIGNATION
•	DR.KRISHNAMURTY.B		GUEST SPEAKER
•	DR.PRITHAM SHETTY		GUEST SPEAKER
•	DR.ALOK BHATNAGAR	ITS	HEAD OF DEPARTEMENT
•	DR.AMIT GUPTA	ITS	PROFESSOR
•	DR.SHIVAM AGARWAL	ITS	READER
•	DR.NEHA SINGH	ITS	READER
•	DR.RACHIT	ITS	SENIOR LECTURER
•	DR.AVIRAL	ITS	SENIOR LECTURER
•	DR.ISHITA	ITS	SENIOR LECTURER
•	Dr. Naman Mundepi	Kothiwal Dental College	PG student
•	Dr.Sifspa Diwakar	Kothiwal Dental College	BDS graduate
•	Dr. Sonali Garg	Kothiwal Dental College	BDS graduate
•	Dr. Amir Khan	Kothiwal Dental College	PG student
•	Dr.Pronob Pal	Kothiwal Dental College	PG student
•	Dr.Avradhita	Sudha Rustagi Dental College	PG student
•	Dr. Vishal Aneja	Sudha Rustagi Dental College	PG student
•	Dr.GoparJee	Sudha Rustagi Dental College	PG student
•	Dr. Anoop	Shree Bankey Bihari Dental College	PG student
•	Dr. Yashobanti Biswal	ITS Greater Noida	PG student
•	Dr. Anisha	ITS Greater Noida	PG student
•	Dr. Sugandha Kaushik	ITS Greater Noida	PG student

•	Dr.LalnunpuiiPautu	ITS Greater Noida	PG student
•	Dr.Astha Verma	ITS Greater Noida	PG student
•	Dr. Sweta	ITS Greater Noida	PG student
•	Dr. Shruti Sharma	ITS Greater Noida	Faculty
•	Dr. Harshita Joshi	Maulana Azad Institute of Dental Science	PG student
•	Dr. Vipul Garg	Maulana Azad Institute of Dental Science	PG student
•	Dr. Virender	SGT Dental College	PG student
•	Dr. Sameera	SGT Dental College	PG student
•	Dr. Vikas	IDST Modinagar	PG student
•	Dr. Udit	IDST Modinagar	PG student
•	Dr.Shreya	IDST Modinagar	PG student
•	Dr. Anju Jacob	IDST Modinagar	PG student
•	Dr. Aravind Vijayan	IDST Modinagar	PG student
•	Dr. Shalini	IDST Modinagar	PG student
•	Dr.Joies Susan	IDST Modinagar	PG student
•	Dr. P C Chayanika	IDST Modinagar	PG student
•	Dr.Sumedha	K D Dental College, Mathura	PG student
•	Dr.Ashmeet	NIMS, Jaipur	PG student
•	Dr. Abhishek Pandey	NIMS, Jaipur	PG student
•	Dr. Aditi	ITS- CDSR	PG student
•	Dr.Prachee	ITS- CDSR	PG student
•	Dr. Prachi S.	ITS- CDSR	PG student
•	Dr. Prachi M.	ITS- CDSR	PG student
•	Dr. Prince	ITS- CDSR	PG student
•	Dr. Prithvi	ITS- CDSR	PG student
•	Dr.Rupika	ITS- CDSR	PG student
•	Dr.Veni	ITS- CDSR	PG student

•	Dr. Lokesh	ITS- CDSR	PG student
•	Dr. Piyush Johri	ITS- CDSR	PG student
•	Dr.Aayushi	ITS- CDSR	PG student
•	Dr. Kajal	ITS- CDSR	PG student
•	Dr.Muskan	ITS- CDSR	PG student
•	Dr. Vidya	ITS- CDSR	PG student
•	Dr.Lengam	ITS- CDSR	PG student
•	Dr. Jason	ITS- CDSR	PG student
•	Dr. Gauri	ITS- CDSR	PG student
•	Dr. Nikhil	ITS- CDSR	PG student
•	Dr. Sania	ITS- CDSR	PG student
•	Dr.Shayan	ITS- CDSR	PG student
•	Dr. Akmal	ITS- CDSR	PG student
•	Dr.Shailja	ITS- CDSR	PG student
•	Dr. Priyanka	ITS- CDSR	PG student
•	Dr.Pranjal	ITS- CDSR	PG student
•	Dr.Shantam	ITS- CDSR	PG student
•	Dr. Abhishek	ITS- CDSR	PG student
•	Dr. Prabhat	ITS- CDSR	PG student
•	Dr. Meenakshi	ITS- CDSR	PG student
•	Dr. Rashmi	ITS- CDSR	PG student
•	Dr.Sejal	ITS- CDSR	PG student
	Dr.Debleena	ITS- CDSR	PG student
•			
•	Dr. Shubham	ITS- CDSR	PG student
•	Dr. Fatima	ITS- CDSR	Intern
_ •	Dr. Farhana	ITS- CDSR	Intern
			•

•	Dr. Nandini	ITS- CDSR	Intern
•	Dr.Hanglen	ITS- CDSR	Intern
•	Dr.Saumya Singh	ITS- CDSR	Intern
•	Dr. Kanchan	ITS- CDSR	Intern
•	Dr. Ekta Gupta	ITS- CDSR	Intern
•	Dr. Aditi Sharma	ITS- CDSR	Intern
•	Dr. Devika Yadav	ITS- CDSR	Intern
•	Dr.ShyamSundrani	IDS Bareilly	PG student
•	Dr.Deeksha Sharma	IDS Bareilly	PG student
•	Dr. Deep Chakrabortty	IDS Bareilly	PG student
•	Dr. Ram Sundar	AIIMS Rishikesh	PG student
•	Dr.Akansha Vyas	AIIMS Rishikesh	PG student
•	Dr. Sudarshan	AIIMS Rishikesh	PG student
•	Dr. Alisha	AIIMS Rishikesh	PG student
•	Dr. Arunima Gupta	DJ Dental College	PG student
•	Dr. Amber Prakash	DJ Dental College	PG student
•	Dr. Ankur Pandey	DJ Dental College	PG student
•	DR.AHMED ZAMAN	kalka dental college	PG STUDENT
•	Dr.annenyabasu	Idstmodinagar	PGstudent

I.T.S Centre for Dental Studies & Research

Delhi-Meerut Road, Ghaziabad

Brochure



GUEST SPEAKERS



DR. KRISHNAMURTHY B. MBBS, MDS, FDSRCS, FFDRCS

He has done his MBBS from Kasturba Medical College in Manipal. BDS from Govt Dental College Bangalore. MDS-OMFS from Kasturba Medical College in Manipal initially, and later on in the United Kingdom. He has specialised in the discipline of Cleft Lip, Palate & Cranio-Facial Anomalies and runs a Cleft Palate Centre at the Bhagwan Mahaveer Jain Hospital Bangalore.



DR. PRITHAM N. SHETTY MDS, MOMRCS (GLASGOW)

He has done his BDS from SDM college Dharwad. MDS-OMFS from SDM College Dharwad. in India and M.O.M.R.C.P.S. from the Royal college of Surgeons Glasgow. He has specialised in the discipline of Cleft Lip Palate Cranio-Facial Anomalies and is a consultant in Cleft Palate Centre at the Bhagwan Mahaveer Jain Hospital Bangalore.



PROGRAMME SCHEDULE

DAY-1

08:15-08:30 REGISTRATION

08:30-08:45 WELCOME AND INTRODUCTION OF

SPEAKERS

08:45-09:45 MANAGEMENT OF CLEFT LIP

09:45-10:45 MANAGEMENT OF CLEFT PALATE

10:45-11:15 TEA BREAK

11:15-01:15 CLEFT LIP- SURGERY

01:15-02:15 MANAGEMENT OF MAXILLARY CLEFT

HYPOPLASIA

02:15-02:45 QUESTIONS/ ANSWER SESSION

02:45-03:30 LUNCH

DAY-2

08:30-09:30 ALVEOLAR BONE GRAFTING

ORTHODONTICS CONSIDERATION

09:30-10:30 SURGICAL MANAGEMENT OF

ALVEOLAR BONE GRAFTING

10:30-11:00 TEA BREAK

11:00-12:30 SECONDARY ALVEOLAR BONE

GRAFTING- SURGERY

12:30-02:30 CLEFT PALATE- SURGERY

02:30-03:30 LUNCH





REGISTRATION



REGISTRATION FEES- RS. 3000/-

PAYMENT DETAILS:
NAME OF THE ACCOUNT HOLDER:
ITS CENTER FOR DENTAL STUDIES &
RESEARCH
BANK NAME- CANARA BANK

BRANCH NAME- MURADNAGAR ITS COLLEGE EXTN BRANCH TYPE OF A/C- CURRENT

A/C NO- 93133070000275

IFSC CODE- CNRB0012435



FOR REGISTRATIONS, CONTACT:
DR. KAJAL AWANA (+91 9560109194)
DR. VIDYA IYER (+91 9717889991)
DR. AAYUSHI (+91 7411623800)
For any queries mail at:
dr.shivamagarwal@its.edu.in

dr.rachitlochan@its.edu.in

ORGANISING COMMITTEE



CHIEF PATRON:

DR. R. P. CHADHA
CHAIRMAN,
I.T.S - THE EDUCATION GROUP

PATRONS:

MR. ARPIT CHADHA MR. B. K. ARORA
VICE CHAIRMAN, SECRETARY,
I.T.S - THE EDUCATION
GROUP GROUP

ADVISORS: DR. DEVI CHARAN SHETTY, DIRECTOR-PRINCIPAL,

I.T.S DENTAL COLLEGE, GHAZIABAD DR. SACHIT ANAND ARORA, PRINCIPAL, I.T.S DENTAL COLLEGE, GREATER NOIDA

ORGANISING CHAIRPERSON: DR. ALOK BHATNAGAR,

PROFESSOR & HOD

ORGANISING SECRETARY: DR. AMIT GUPTA

TREASURER: DR. SHIVAM AGARWAL

REGISTRATION INCHARGE: DR. NEHA SINGH/ DR. ISHITA

HOSPITALITY: DR. AVIRAL/ DR. RACHIT













Delhi-Meerut Road, Murad Nagar, Ghaziabad

CIRCULAR

Ref. No. I.T.S-CDSR/Dean-PG Studies & Clinics/2023/040

17th August, 2023

This is to inform all HOD's and faculty members that the First Module of the Interns Clinical Ascendancy and Enhancement Program for Group-B Subjects i.e Oral Medicine, Oral Pathology and Public Health Dentistry will be held on 25th & 26th August, 2023.

All departments are requested to kindly send the schedule and make the necessary arrangements for the same.

Sonali Tanejai

[Dr. Sonali Taneja]

Dean -PG Studies & Clinics

Copy to:

Chairman Sir	[By Email]
Vice Chairman Sir	[By Email]
Secretary Sir	[By Email]
Director-Principal Sir	[By Email]
Administrator	[By Email]
All HOD's/Faculty Members	[By Email]
Head of Admission & Customer Relations	[By Email]
Asst. Registrar	[By Email]
APO	[By Email]
Jitender Photographer	[By Email] for Geotagged photos

Delhi-Meerut Road, Muradnagar, Ghaziabad, UP

DEPARTMENT OF CONSERVATIVE DENTISTRY & ENDODONTICS

Report of Intern Clinical Proficiency Module

(28th & 31st July, 2023)

General

Intern Clinical Proficiency Module was organized by Department of Conservative Dentistry & Endodontics, I.T.S Dental College, Ghaziabad on 28th & 31st July, 2023. A circular dated 24th July, 2023 was published for the program.

Objectives

The objective of the Intern Clinical Proficiency Module was to enhance and upgrade the student's clinical skills and abilities to overcome all these hassles which occur during restoring class II and Class IV cavities.

About the program

The program was organized for the interns in R. Ahmad Auditorium followed by demonstrations in Artificial Simulation Lab. The topic for the Intern Module was Predictable Class II and Class IV Composite Restoration. The program was conducted under the guidance of Dr Sonali Taneja (Prof & Head of Department). On day 1, the program started with an insightful lecture on isolation in dentistry by Dr. Anshul Arora, which was later followed by demonstrations by Dr. Abhik Mukherjee. On day 2, program started with enlightening lecture by Dr. Avinash on Class II and Class IV cavity preparation and problems associated with it. Then the program proceeded with demonstration of cavity preparation by Dr. Akriti Dheer.

Attendees

The following is the summary of attendees for the programme.

- a) Total no. of students who participated the program: 38
- b) Total no. of faculties who attended the program: 5

Outcome

The session emphasized on use of rubber dam for isolation in operative dentistry and its impacts on the longevity of the class II and Class IV restoration. The Comprehensive module also highlights on different class II and Class IV cavity preparation requiring conservation of the tooth structure.

Conclusion

The program concluded with an interactive question and answers session, discussion and hands on exercises by the Interns.

List of Documents

S. No.	Name of Documents		
1	Circular No.		
2	Total no.of participants for the event		
3	Geo tagged photos		

Delhi-Meerut Road, Murad Nagar, Ghaziabad

CIRCULAR

Ref. No. I.T.S-CDSR/Dean-PG Studies & Clinics/2023/037

24th July, 2023

This is to inform all HOD's and faculty members that the First Module of the Interns Clinical Ascendancy and Enhancement Program for Group-Subjects i.e. Conservative, Prosthodontics and Orthodontics will be held on 28th & 31st July, 2023.

All departments are requested to kindly make the necessary arrangements.

[Dr. Sonali Taneja] Dean -PG Studies & Clinics

Copy to:

Chairman Sir	[By Email]	
Vice Chairman Sir	[By Email]	
Secretary Sir	[By Email]	
Director-Principal Sir	[By Email]	
Administrator	[By Email]	
All HOD's/Faculty Members	[By Email]	
Head of Admission & Customer Relations	[By Email]	
Asst. Registrar	[By Email]	
APO	[By Email]	
T1. 1 T01 . 1	ED E 113 C	\sim

Jitender Photographer [By Email] for Geotagged photos

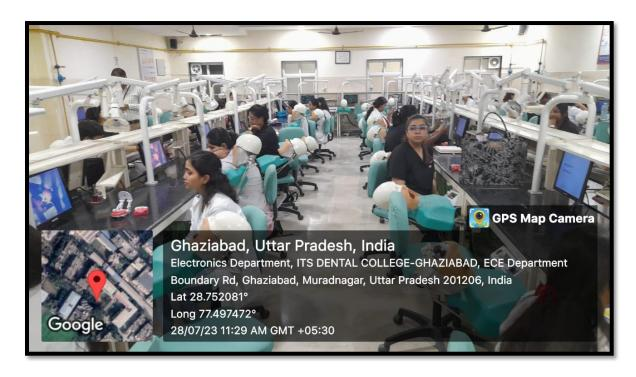
Delhi- Meerut Road, Muradnagar, Ghazlabad

Attendance Sheet for Interns Ascedancy Program of Interns Batch 2018-22

Department of Conservative Dentistry

			Sign	ature
Г	S.No.	Name of Student	28.07.2023	31.07.2023
H	1	Abhishek	Abhishek.	Athisheb
Н	2	Abhishek Soin	Ahlietek Soin	AUDAL Som
	3 -	Abhishek Verma	altuto	Cestati
1	4	Aditi Sharma	Arti	Alit
H	5	Akshita Jain	Mahita.	Melita-
ŀ	6	Anmol Jain	Anders.	tolde.
-	7	Devika Yadav	Done	() and
1	8	Ekta Gupta	Euda	ekta
	9	Gargi Dixit	(JOHQ)	marin
	10	Kavya Dhall	Vauge	Kaurra
H	11	Mahak Kaur Chhabra	Jaliela	dolor
H	12	Md Sanaullah	Manuellah.	Ad. Janauller
1	13	Meenakshi Sharma	rahama	Many
1	14	Muskan Chozzer	Wyston	Dukan
	15	Muskan Tiwari	muskan.	Mukan -
H	16	Nidhi	Nighi	ruster
H	17	Nikita	Chile	NICH
H	18	Nimisha Singh	Mench	NOOSE
-	19	Pranshu Tyagi	The state of the s	South and
	20	Prince Tyagi	mine "	De me
+	21	Priyancy Agarwal	Panyanul	O. James
-	22	Radhika Tyagi	Radwka	myany
-	23	Rakshida Singh	Pakuluda	Pale linds
H	24	Sagarika Singh	/ with high	1 witanuala
H	25	Sakshi Gupta	Calchi	, sage up
H	26	Samiksha		Sauvilla Barretti la
	27	Samridhi Misra	7 /	Damier
	28	Sarmista	Sadvand	0 0
_	29	Saumya Singh	fuft.	Surfa.
	30	Shobita Gulyani	auruja 1	Saumy
	31	Shreya Tyagi	Shabila	snabhitu.
	32	Shubhangi Goyen	deren	Saraya
			Khuthaw	Mulha
	33	Simran Rajput	Sturentaiput	- Simon
	34	Sonal Priya	Soundings	Sonal
	35	Sonali Tyagi	Joseph Tyags.	conalityagi.
	36	Tamanna Singhal	Toward of .	Orest et all
	37	Tanvi Gupta	lanvi.	Parvi.
	38	Vibhuti Shukla	Dephuli	2 Harrie
	The state of the s			

GEO TAGGED AND DEPARTMENTAL PHOTOGRAPHS













I.T.S Dental College, Murad Nagar

DEPARTMENT OF ORAL MEDICINE AND RADIOLOGY

CBCT-AN INSIGHT INTO CLINICAL INTERPRETATION

EVENT REPORT

25th and 26th August 2023

1. GENERAL

The CBCT module for the Interns was conducted by the Department of Oral Medicine and Radiology, I.T.S Dental College, Ghaziabad on 25th and 26th August 2023.

2. OBJECTIVE

The objective of the module was training of the Internsto read and interpret the CBCT images. Various case scenarios were discussed with the students using hands-on training and also highlighted relevant interpretation and to improve the Interns clinical abilities in the Imaging field.

3. ABOUT THE PROGRAMME

- The programme included thorough instructions on the basics of usage of CBCT software.
 Over two days, thorough clinical and theoretical lectures, hands-on training, and demonstration of different cases were given.
- The module on first day began with three sessions which included Introduction to CBCT by
 Dr. Akshay Rathore, Basics of Software and volume orientation by Dr. Anuradha Yadav,
 CBCT in Oral Implantology by Dr. Akshay Rathore.
- The second day session included lecture on basic principles of radiographic image interpretation by Dr.Roopika Handa. Hands-on CBCT in cysts of oro-facial region by Dr.Anuradha Yadav, CBCT in Tumours and TMJ pathologies by Dr.Akshay Rathore.

ATTENDEES

- **4.** The following is the number of attendees in the lecture:
 - a. Total Number of Interns who attended the programme: 39
 - b. Total Number of Faculty who organised the programme: 03

LECTURE CONTENT

DAY 1:

SESSION 1: Lecture on Introductionto CBCT- Dr. Akshay Rathore

SESSION 2: Basics of Software – Dr. Akshay Rathore

SESSION 3: Volume orientation – Dr. Anuradha Yadav

SESSION 4: CBCT in Oral Implantology-Dr. Akshay Rathore

DAY 2:

SESSION 1:Lecture on Basic Principles of Radiographic Interpretation – Dr. Roopika Handa

SESSION 2: CBCT in Cysts of Oro-facial region - Dr. AnuradhaYadav

SESSION 3: CBCT in Tumors of Oro-facial region - Dr. AkshayRathore

SESSION 4: CBCT in TMJ Pathologies- Dr. Akshay Rathore

OUTCOME

The module was highly appreciated and was attended by 39Interns; all of them participated with great enthusiasm. The depth and dire requirement of CBCT modality in various branches of dentistry and to understand the sensitivity of the cases through CBCT was acknowledged by the participants.

CONCLUSION

The module was concluded with a vote of thanks to Director-Principal Sir, "Dr. Devi Charan Shetty" and Dean PG studies Dr. Sonali Taneja Ma'am. The motivation for these modules on CBCT training for Post-graduates was derived from our Honorable Chairman Sir, "Dr. R.P. Chadha" and Vice Chairman Sir, "Sh. ArpitChadha."

The entire participants were accorded with participation certificate of the Hands on workshop module.







Delhi-Meerut Road, Murad Nagar, Ghaziabad

CIRCULAR

Ref. No. I.T.S-CDSR/Dean-PG Studies & Clinics/2023/040

17th August, 2023

This is to inform all HOD's and faculty members that the First Module of the Interns Clinical Ascendancy and Enhancement Program for Group-B Subjects i.e Oral Medicine, Oral Pathology and Public Health Dentistry will be held on 25th & 26th August, 2023.

All departments are requested to kindly send the schedule and make the necessary arrangements for the same.

[Dr. Sonali Taneja]

Dean -PG Studies & Clinics

Copy to:

Chairman Sir	[By Email]
Vice Chairman Sir	[By Email]
Secretary Sir	[By Email]
Director-Principal Sir	[By Email]
Administrator	[By Email]
All HOD's/Faculty Members	[By Email]
Head of Admission & Customer Relations	[By Email]
Asst. Registrar	[By Email]
APO	[By Email]
Jitender Photographer	[By Email] for Geotagged photos

Interns Attendance List for Clinical Ascendancy Program

25th August'2023

.no	Name	Signature
1	Abhishek	Abhishek.
2	Abhishek Soin	Mid & Calm
3	Abhishek Verma	Monghet Heren
4	Abhiti Agrawal	
5	Aditi Sharma	Rocht.
6	Akshita Jain	Adis
7	Ananya Gupta	carre
8	Ananya Sapra	frent
9	Anmol Jain	Therefore I.
10	Anoushka Singhal	Annol.
11	Anshu Singhania	Anero
12	Daljeet Kaur	66
13	Devika Yadav	Medical
14	Dhruvika Talwar	() only
15	Ekta Gupta	At Kedisal
16	Gargi Dixit	
17	Geet Kumar	Gargi
18	Jagriti Priya Rai	Tools
19	Kalash Gupta	Jagn't1
20	Kanchan Doliya	Y audian.
21	Mahak Kaur Chhabra	Soluth 1 a
22	Md Sanaullah	Ad Janaullet.
23	Meenakshi Sharma	19 Marins
24	Muskan Chozzer	muska-
25	Neha Singh	Ncha Singh
26	Nidhi	Nudler
27	Nikita	GH-CAVA
28	Nimisha Singh	white the same of
29	Prince Tyagi	Prince
30	Radhika Tyagi	Radhika -
31	Rashi Kandpal	(Reads)
32	Sagarika Singh	Salat at 100
33	Samiksha	garukena
34	Saumya Singh	Samys
35	ShobitaGulyani	Alabhila
36	Simran Rajput	Simon
37	Vibhuti Shukla	Within
38	Pulkit Kaur Basra	Marie .
	TOTAL ATTENDEES	
	TOTAL ABSENTEES 2 Vishi to Grax	(k) Di

TOTAL PRESENT =37
ABSENT = 1

Interns Attendance List for Clinical Ascendancy Program 26th August'2023

S.I	no Name	Signature	
1		18 he shell	
2	Abhishek Soin	Whichop South	
3	Abhishek Verma	Mille VIII	
4	Abhiti Agrawal	Nowite	
5	Aditi Sharma	Addi	
6	Akshita Jain	Allahila.	
7	Ananya Gupta	Avansa.	
8	Ananya Sapra	Mary	
9	Anmol Jain	Anno!	
10	- Anoushka Singhal	Stolice	
11	Anshu Singhania	0.8	
12	Daljeet Kaur	Absent	
13	Devika Yadav	(Narka.	
14	Dhruvika Talwar	Dalway.	
15	Ekta Gupta	Absent	
16	Gargi Dixit	Gargio	
17	Geet Kumar	Geinar	
18	Jagriti Priya Rai	Jag 8871	
19	Kalash Gupta	Route	
20	Kanchan Doliya	mand	
21	Mahak Kaur Chhabra	Note to	
22	Md Sanaullah	And Janaullah,	
23	Meenakshi Sharma	Madre	
24	Muskan Chozzer	Dusta	
25	Neha Singh	Noha Singh	
26	Nidhi	Midle	
27	Nikita	A Viels	
	Nimisha Singh	·	
	Prince Tyagi	Druel	
	Radhika Tyagi	Prote ladluka	
_	Rashi Kandpal	OV whi	
	Sagarika Singh	thank.	
-		& amiliaha	
_	Samiksha	Carotta	
	aumya Singh	Saurya:	
	hobitaGulyani	Shabila	
6 S	imran Rajput	Sinyan.	
_	ibhuti Shukla	(Mount)	
	ulkit Kaur Basra	July .	
	OTAL ATTENDEES	X	
1 100000	OTAL ATTENDEES	\bigcap \bigcap	
	JIAL ABSENTEES	(Dat)	

39. Kehitis Typgi
TOTAL PRESENT — 36
ABSENT — 2

I.T.S DENTAL COLLGE-GHAZIABAD

Department of Oral and Maxillofacial Pathology and Microbiology REPORT

Interns Clinical Ascendancy and Enhancement Program

Group B (August, 2023)

1. General

The First Module of the Interns Clinical Ascendancy and Enhancement Program was organized by the Department of Oral and Maxillofacial Pathology and Microbiology, at I.T.S Dental College, Ghaziabad on 25th and 26thAugust, 2023.A circular dated 17.08.2023 was published for the program.

2. Objectives

The program aimed to provide a comprehensive understanding of the advanced techniques in Research and Diagnosis, through lectures, practical demonstrations and hands-on workshops. The primary objectives of the program were as follows:

- 1. Introduce interns to the latest advancements in research and diagnosis with a specific emphasis on digital technologies.
- 2. Familiarize interns with the principles of chair side investigations such as vital staining, autofluorescence, velscopy and vizilite.
- 3. Provide hands-on experience in exfoliative cytology, Toluidine blue and fluorescent staining morphometric analysis and haematological investigations including Hb, BT,CT, PRP and PRF.
- 4. Enhance the knowledge and skills of interns in the application of advanced chair side investigations in routine diagnosis.

3. About the event

The event took place over two days on 25th August and 26th August, 2023. The program encompassed a series of enlightening sessions and practical demonstrations, ensuring a well-rounded learning experience for the participants.

The program commenced with an insightful lecture on "An Update on recent concepts and methodologies of chair side Investigations," where the interns were introduced to the capabilities

and applications of these advanced techniques. The session highlighted the advantages of vital staining, autofluorescence, velscopy, vizilite, exfoliative cytology and KOH mount etc.

Program also featured an in-depth lecture on the "Hematological investigations and role of PRP and PRF in dentistry." This provided the interns with essential insights into all the advances in chair side investigations and their role in clinic-pathological correlation in order to achieve accurate diagnosis.

To further enhance the interns' understanding, the program included a in depth live demonstration by the faculty on "Exfoliative cytology, Morphometry, Vital staining and PRP and PRF preparation." Under the expert guidance of experienced oral pathologists, the interns had the unique opportunity to observe and learn from real patient cases, gaining valuable practical experience.

One of the program's highlights was the "Non-invasive photodetection method using Fluorescent dye" demonstration, showcasing the precision and efficiency of using Light cure in achieving accurate diagnosis. This session provided interns with a comprehensive understanding of the affordable screening technique in mass screening of oral cancer.

In addition to the demonstrations on real patients, the interns also engaged in a hands-on workshop involving macroscopic examination and tissue processing technique. These hands-on experience allowed the interns to practice and refine their skills in a simulated environment, building their confidence in applying these advancements in their routine clinical practice.

Throughout the event, the interns were guided through the intricacies of clinical examination. Interns were guided thatoral examination and investigation is the foundation for good clinical impression and appropriate individualized therapy. The program successfully provided a solid foundation for the interns to incorporate digital technologies seamlessly into their future clinical diagnosis, ensuring they stay at the forefront of advancements in the field.

4. Attendees

A total of 31students participated in day 1 of the program and 29 students in day 2 of the program.

5. Outcome

The First Module of the Interns Clinical Ascendancy and Enhancement Program was highly successful in achieving its objectives. The attendees gained valuable insights into the Advanced diagnostic aids in clinical assessment of oral pathologies and were exposed to cutting-edge technologies and techniques in the field. The faculty members played a pivotal role in the success of the event. They participated enthusiastically, demonstrating a wealth of knowledge and expertise in the field of oral pathology. Their passion for the subject matter inspired the students and created a conducive learning environment.

6. Conclusion

The First Module of the Interns Clinical Ascendancy and Enhancement Program focused on the Advanced diagnostic aids in clinical assessment of oral pathologies, providing a comprehensive platform for allenthusiastic interns to expand their knowledge and skills. The program successfully introduced interns to vital staining, autofluorescence, velscopy, vizilite, exfoliative cytology, morphometry, KOH mount and hematological investigations. The practical demonstrations and hands-on exercises were instrumental in reinforcing the theoretical knowledge and preparing the interns for the challenges of routine clinical diagnosis. Overall, the program served as an excellent foundation for the interns' future endeavors in the field of Oral Pathology and Microbiology.

7List of Documents

S1.	Name of Documents
No	
1	Circular No- Ref.No.I.T.S-CDSR/Dean-PG Studies & Clinics/2023/040
2	List of participants
3	Geotagged photos and Non- Geotagged photos

I.T.S CENTRE FOR DENTAL STUDIES & RESEARCH

Delhi-Meerut Road, Murad Nagar, Ghaziabad

CIRCULAR

Ref. No. I.T.S-CDSR/Dean-PG Studies & Clinics/2023/040

17th August, 2023

This is to inform all HOD's and faculty members that the First Module of the Interns Clinical Ascendancy and Enhancement Program for Group-B Subjects i.e Oral Medicine, Oral Pathology and Public Health Dentistry will be held on 25th & 26th August, 2023.

All departments are requested to kindly send the schedule and make the necessary arrangements for the same.

[By Email] for Geotagged photos

[Dr. Sonali Taneja] Dean -PG Studies & Clinics

Jitender Photographer

Copy to:

Chairman Sir [By Email] Vice Chairman Sir [By Email] Secretary Sir [By Email] Director-Principal Sir [By Email] Administrator [By Email] All HOD's/Faculty Members [By Email] Head of Admission & Customer Relations [By Email] Asst. Registrar [By Email] APO [By Email]

I.T.S DENTAL COLLEGE-GHAZIABAD

List of Participants- Day 1 (25-08-23)

4	T
1	Kumari Arya
2	L. Eileen Hoineivar Kom
3	Adity Gupta
4	Anshika
5	Ashu
6	Bhumika Sharma
7	Fatima Asad
8	Iesheta Patnaik
9	Kajal Gupta
10	Md Nadeem Alam
11	Muskan Tiwari
12	Pranshu Tyagi
13	Rajat Mishra
14	Sakshi Gupta
15	Samridhi Misra
16	Shubhangi Goyen
17	Sonal Priya
18	Sonali Tyagi
19	Soumya Srivastava
20	Tamanna Singhal
21	Tanvi Gupta
22	Vandana Parashar
23	Yogesh Singh
24	Aditya Malik
25	Hanglenhao Haokip
26	Md Jehirul Sheikh
27	Akanksha Soni
28	Anjali
29	Anshu Singhania
30	Sadik Ahmed
31	Manas
L	

List of Participants- Day 2 (26-08-23)

1	Kumari Arya
2	L. Eileen Hoineivar Kom
3	Adity Gupta
4	Anshika
5	Arushi Chandra
6	Ashu
7	Bhumika Sharma
8	Fatima Asad
9	Iesheta Patnaik
10	Kajal Gupta
11	Md Nadeem Alam
12	Muskan Tiwari
13	Pranshu Tyagi
14	Rajat Mishra
15	Samridhi Misra
16	Shubhangi Goyen
17	Sonal Priya
18	Soumya Srivastava
19	Tamanna Singhal
20	Tanvi Gupta
21	Vandana Parashar
22	Aditya Malik
23	Hanglenhao Haokip
24	Md Jehirul Sheikh
25	Akanksha Soni
26	Anjali
27	Anshu Singhania
28	Sadik Ahmed
29	Manas



Lecture by Dr. Anshi Jain



Live Demonstration on patient by Dr. Anshi Jain



Lecture by Dr. Dipanshu Aggarwal



Participants



Demonstration of Non-invasive photodetection method using Fluorescent dyeby Dr. Anshi Jain

I.T.S- Centre for Dental Studies & Research, Ghaziabad

Department of Orthodontics and Dentofacial Orthopedics

A Report on Intern ascendency program- module 1

28th and 31stJuly 2023

General

The Intern ascendency program was conducted by the department of orthodontics on 28th and 31stJuly. The program had the participation of 23 Interns. The program comprised of lectures and Hands on experience in relation diagnosis and treatment planning.

Objective

The objective of thistwo day program was to teach the correct method of diagnosis and treatment planning in an orthodontic patient.

LECTURE CONTENT

DAY-1

- The lecture on case history taking was taken by Dr Divya Shetty(Professor)
- Demonstration followed by hands on exercise of diagnostic impressions was taken by Dr Prakash VS (Senior Lecturer)
- Demonstration followed by hands on exercise of intra and extraoral photographs was taken by Dr Bhupender. (Senior Lecturer)

Day-2

Lecture on

- diagnosis and treatment planning
- Appliance selection : Removable v/s fixed Orthodontics
- Extraction Decision: Non extraction / Extraction case were conducted by Dr Piush Kumar (Professor)

Hands on demonstration and practical of digital cephalometry was given by Dr Shubhangi Jain

Attendees

The following is the summary of attendees for the programme:

Total Participants – 23

Outcome

- The students were familiarized with diagnosis of treatment planning of an orthodontic patient
- They had an opportunity to get a hands on experience of record taking for such patient.
- Students attained a better understanding of the digital cephalometry.

Conclusion

The program was concluded and feedback was taken from the students

List of Documents

S.NO	Name of Document
1.	Circular No.I.T.S-CDSR/Dean-PG Studies & Clinics/2023/037
2.	A Detailed program Brochure
3.	Attendance Sheet
4.	Geo tagged photographs

I.T.S CENTRE FOR DENTAL STUDIES & RESEARCH

CIRCULAR

Ref. No. I.T.S-CDSR/Dean-PG Studies & Clinics/2023/037

24th July, 2023

This is to inform all HOD's and faculty members that the **First Module** of the **Interns Clinical Ascendancy and Enhancement Program** for **Group-A** Subjects i.e **Conservative, Prosthodontics and Orthodontics** will be held on 28th & 31st July, 2023.

All departments are requested to kindly make the necessary arrangements.

[Dr.Sonali Taneja] Dean -PG Studies & Clinics

Copy to:

Chairman Sir [By Email] [By Email] Vice Chairman Sir Secretary Sir [By Email] Director-Principal Sir [By Email] Administrator [By Email] [By Email] All HOD's/Faculty Members Head of Admission & Customer Relations [By Email] Asst. Registrar [By Email] APO [By Email]

Jitender Photographer [By Email] for Geotagged photos

Thanks and regards
Dr.Sonali Taneja
Professor & HOD
Department of Conservative Dentistry & Endodontics
I.T.S. Centre for Dental Studies & Research
NH-58 Delhi-Meerut Road Ghaziabad
Uttar Pradesh

Mobile No.: +91-9891688100 Email:- sonalitaneja@its.edu.in Website:- www.itsdentalcollege.com

INTERN MODULE

Course ou	utline
<u>MODULE</u>	<u>8.1:</u>
Day1:	
Didactic:	
	Case history taking - Dr. Divya Shetty
Practical	
	Record taking (impression and photographs)- Dr. Prakash VS
Day2:	
Didactic:	
	Diagnosis and treatment planning in orthodontics - Dr. Piush Kumar
	Appliance selection : Removable v/s Functional v/s Fixed Orthodontics
	Extraction Decision: Non Extraction / Extraction case—Which tooth to Extract
Practical:	App based evaluation of Cephalograms- Dr. Shubhangi Jain

I.T.S CENTRE FOR DENTAL STUDIES & RESEARCH

Delhi- Meerut Road, Muradnagar, Ghaziabad

Attendance Sheet for Interns Ascedancy Program of Interns Batch 2018-22

Department of Orthodontics

2.11		Signature		
S.No.	Name of Student	28.07.2023	31.07.2023	
1	Dhruvika Talwar	Som	galusay	
2	Mausam Dhaka	an	Mrs.	
3	Navmi Kumari	Naumi	Naumi	
4	Neha Singh	Neha Singh	Neha Singh	
5	Ananya Sapra	dnew	Savame	
6	Anoushka Singhal	Irence_	ALDE	
7	Rajat Mishra	Mukros		
8	Hanglenhao Haokip	a Amorpe Ren Andro	Alala OLAROS	
9	Md Jehirul Sheikh	Jehing	Teline	
10	Nandini Gupta	Cardini	Dandren	
11	Prarthana Laskar	Franting	09	
12	Tulika Srivastava	Tulva	Tulita	
13	Namra Zahoor	1000	Toops	
14	Rishi Soni	Risk	0000	
15	lesheta Patnaik	Tegrela	TOUASS	
16	Jagriti Priya Rai	Tamb	Tounh	
17	Mahek Chugh	Christ	Dig.	
18	Soumya Srivastava	Cours	The state of the s	
19	Abhiti Agrawal	ALLE		
20	Aditya Malik	dilla	Tilia	
21	Lakshita Seth	Jakshita =	1900	
22	Priyansha Yadav	handness.	Calleta	
23	Vandana Parashar	1000121000	Ariyanon -	







I.T.SCENTERFORDENTAL STUDIES& RESEARCH

Delhi-Meerut Road, Muradnagar, Ghaziabad, UP

DEPARTMENT OF PERIODONTICS

Report of Intern Clinical Proficiency Module (9th & 10st OCTOBER, 2023)

General

Intern Clinical Proficiency Module was organized by Department of PERIODONTICS, I.T.S Dental College, Ghaziabad on 9th&10stOCTOBER, 2023. A circular dated 6th October, 2023 was published for the program.

Objectives

The objective of the Intern Clinical Proficiency Module was to enhance and upgrade the student's clinical skills and abilities to in laser and microsurgical dentistry

About the program

On the Day 1(9th October), the topic discussed was magnification in Day to day Periodontics. There were two clinically oriented interactions at the Kalpana Chawla auditorium between 9 am to 10 am. The demonstration of the suturing techniques was held in the Seminar Room of the Department of Periodontics. The students were divided into 3 groups and demonstration was given on the pillow. The suturing techniques (Simple interrupted, figure of 8, horizontal mattress and vertical mattress) with magnification using loupes were demonstrated using a 4-0 suture needle and thread.

The students were divided into small groups of 4 and they practiced on the pillow. All doubts regarding the suturing techniques were discussed and cleared. After lunch, further practice was done on the pillows. Discussion on the principles of suturing and Instrument stabilization and activation was also done during their practice session.

Some of the students completed their patient work using loupes. Others were asked to bring their sterilized instrument kit for patient work on Day 2.

The Day 2 of the program also started with two clinically oriented lectures between 9 and 10 am in the board room regarding Lasers in Day to Day Periodontics. The students were given a live demonstration of the working of the LASER model, various tips and Incisions. Laser safety was also discussed in detail. Live surgical video of Laser Depigmentationwas relayed at Kalpana Chawlafor the interns. An interactive session followed the demonstration.

After a Hands on of the students on a tomato, they were given patient work. They were asked to use loupes and complete the scaling of the patient.

At the end of the program a feed back form was filled by the interns.

Attendees

The following is the summary of attendees for the programme.

- a) Total no. of students who participated the program: 38
- b) Total no.of faculties who conducted the program:6

Outcome

The session emphasized on use ofmagnification and LASERs in Periodontics and its advantagesover conventional dentistry. The Comprehensive module also highlights on clinical applicability in different procedures.

Conclusion

The program concluded with an interactive question and answers session, discussion and hands on exercises of suturing using loupes and LASER by the Interns.

List of Documents

S.No.	NameofDocuments		
1	CircularNo.		
2	Total no.of participants for the event		
3	Geo tagged photos		

I.T.S CENTRE FOR DENTAL STUDIES & RESEARCH

Delhi-Meerut Road, Murad Nagar, Ghaziabad

CIRCULAR

I.T.S CENTRE FOR DENTAL STUDIES & RESEARCH

Delhi-Meerut Road, Murad Nagar, Ghaziabad

CIRCULAR

Ref. No. I.T.S-CDSR/Dean-PG Studies & Clinics/2023/044

6th October, 2023

In reference to the previous circular Ref. No. I.T.S-CDSR/Dean-PG Studies & Clinics/2023/043 dated 4th October, 2023. In this regard, this is to inform all HOD's, faculty members & Interns that the First Module of the Interns Clinical Ascendancy and Enhancement Program for Group-C Subjects i.e Oral Surgery, Pedodontics and Periodontics will be held on 9th & 10th October, 2023.

All departments are requested to kindly send the schedule and make the necessary arrangements for the same.

[Dr. Sonali Taneja] Dean -PG Studies & Clinics

Jitender Photographer

Copy to:

Chairman Sir [By Email] Vice Chairman Sir [By Email] Secretary Sir [By Email] Director-Principal Sir [By Email] Administrator [By Email] All HOD's/Faculty Members [By Email] Head of Admission & Customer Relations [By Email] [By Email] Asst. Registrar APO [By Email] All Interns [By Email]

[By Email] for Geotagged photos

LIST OF PARTICIPANTS

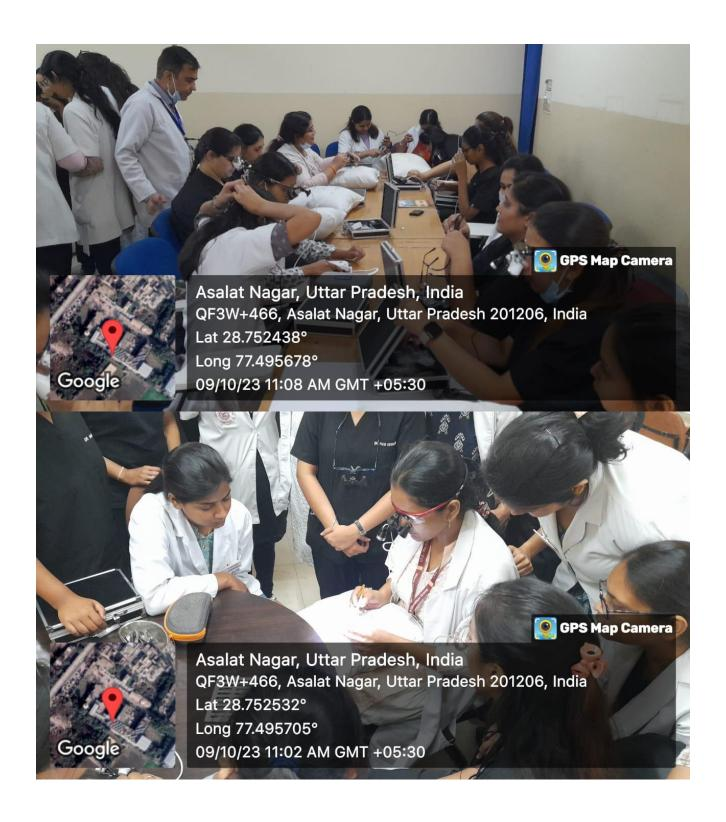
ITS Dental College Muradnagar Ghaziabad Department of Periodontics

Intern's Clinical Proficiency & Enhancement Program(Attendance sheet)
Topic: LASER and Magnification in Day to Day Periodontics (Module 1)

Attendance sheet

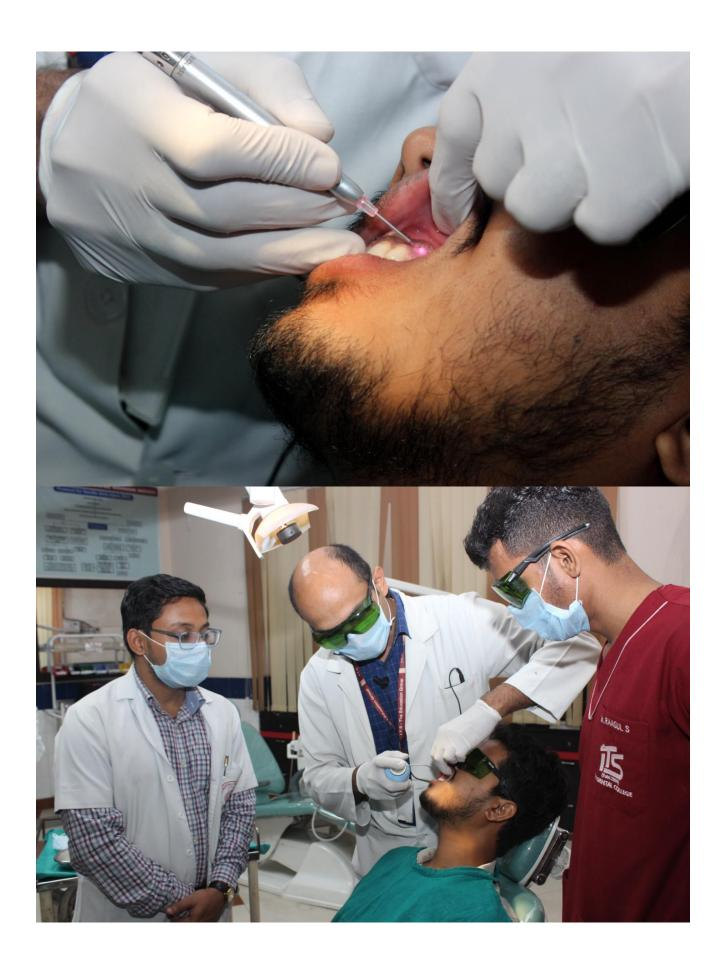
S.No	Roll No.	Name	09.10.23	10.10.23
1.	8	Akshita Jain	Alsteli	Aleshata.
2.	11	Anmol Jain	And	M
3.	12	Anoushka Singhal	Airlita	Splice
4.	13	Anshika	Justila	andile
5.	14	Anshu Singhania	Anchu _	and,
6.	15	Arushi Chandra	accessor of why	- Thomas
7.	16	Ashu	Ashu	Asky :
8.	18	Daljeet Kaur	Dalieel	Delper
9.	19	Devika Yadav	Dell	Deubse
10.	21	Ekta Gupta	EX	Ed
11.	39	Mahek Chugh	Rugh	Bruch 1
12.	43	Md Nadeem Alam	NEW 4	Madeen
13.	44	Md Sanaullah	Addus	4 dam
14.	45	Meenakshi Sharma	Bharling	Maily
15.	46	Muskan Chozzer	Dustan.	@ who
16.	47	Muskan Tiwari	ruster	Hurlan
17.	72	Samridhi Misra	Sanis	Sarray.
18.	76	Shobita Gulyani	Shorila.	Dioblate
19.	85	Tanvi Gupta	Tarui	Canal.
20.	87	Vandana Parashar	Marasher	yearastar.
21.	33	Kavya Dhall	Kalus	
22.	53	Nidhi	NELL	Nfelh'
23.	74	Saumya Singh	Saurage	Saunys
24.	81	Sonal Priya	Squal	Sonal
25.	30	Kajal Gupta	No.	Kajal Gupta
26.	34	Kshitiz Tyagi	(KAA)	Jan Di
27.	37	Lakshita Seth	Lekskita	lalistile
28.	35	Kumari Arya	Arys_	Auge
29.	50	Navmi Kumari	Nayma	Name
30.	52	Neha Tyagi	Now Typin	Nova Mass
Variation in the last	73	Sarmista	Barla.	" Genfor"
31.	80	Simran Rajput	Sementajna	Smiaulant
32.	26	Hanglenhao Haokip	Medial leave	Ablely.
33.		Nandini Gupta	Oolun	Bardun
34.	49		Mustage	anth
35.	79	Shubhangi Goyen	Absent.	Spenest.
36.	82	Sonali Tyagi		Sount-
37.	83	Soumya Srivastava	Source	1000
38.	56	Pavni Kesharwani	a de la companya de l	

GEO TAGGED AND DEPARTMENTAL PHOTOGRAPHS















I.T.S Dental College, Ghaziabad

Department of Public Health Dentistry

REPORT

Interns Clinical Ascendancy and Enhancement Program

Group B (25th -26th August 2023)

1.General

The First Module of the Interns Clinical Ascendancy and Enhancement Program was organized by the Department of Public Health Dentistry, at I.T.S Dental College, Ghaziabad on 25th and 26thAugust, 2023.A circular dated 17.07.2023 was published for the program.

2. Objectives

The program aimed to provide a comprehensive understanding of the Caries Risk Assessment through lectures, practical demonstrations and hands-on workshops. The primary objectives of the program were as follows:

- 1. Introduce interns to the various Caries Risk Assessment tools aimed at illustrating the multifactorial background of dental caries in a simple way.
- 2. Familiarize interns with the principles of caries risk factors including interaction of caries related factors.
- 3. Provide hands-on experience on Cariogram Software and CAMBRA Caris Risk assessment tool.
- 4. Enhance the knowledge and skills of interns in the application of caries risk assessment tools in clinical practice and research purpose
- 5. Facilitate interns on planning targeted preventive measures based on the caries risk of the individual.

3. About the event

Department of Public Health Dentistry held an intern clinical ascendancy programme on "CARIES RISK ASSESSMENT TOOLS" as part of "ORAL DISEASES RISK ASSESSMENT FOR PREVENTION AND EARLY INTERVENTION" which are

currently the upcoming modern methods of detecting and reducing caries prevalence. Knowledge and awareness of the preventive components of oral and dental health are typically not put into practice, resulting in a high prevalence of dental disease, particularly caries, in the community. Dental caries is the most common dental condition that has a negative impact on oral health. If health care professionals can identify caries risk factors in their early stages, they can help prevent cavitations. To improve the interns clinical abilities in the field, the Department of Public Health Dentistry at I.T.S Dental College in Ghaziabad offered a two-day module on clinical ascendancy and enhancement on Oral Diseases Risk Assessment for Prevention and Early Intervention. The students were taught in detail about all of the assessment tools, as well as a proper hands-on with patients

ON DAY 1:

Students were taught in depth about the CARIOGRAM which is a new concept which is used as an educational model aiming at illustrating the multifactorial background of dental caries. The students were trained to use the cariogram software and to do caries risk assessment on patients using CARIOGRAM software. Students were also trained about saliva collection and colony counts using the Research Laboratory in the ITS Dental College Campus. Every student of the module was given a different patient to use the Cariogram for better learning and individualized treatment plan of each patient was discussed with the students.

ON DAY 2:

On the next session, students were introduced and trained in usage of CAMBRA (CARIES MANAGEMENT BY RISK ASSESSMENT). The students were trained in managing caries before caries reaches the stage of cavitation. thoroughly being discussed another tool. Each student was individually discussed about the tool, and hands-on practice was also done in the OPD section by giving each student one patient.

4. Attendees

A total of 21students participated in the program

5. Outcome

The First Module of the Interns Clinical Ascendancy and Enhancement Program was highly successful in achieving its objectives. The attendees gained valuable insights into the Caries Risk Assessment and its application in clinical practice and research purpose. The faculty members

played a pivotal role in the success of the event. They participated enthusiastically demonstrating a wealth of knowledge and expertise in the field of Oral Disease Risk Assessment.

6. Conclusion

The First Module of the Interns Clinical Ascendancy and Enhancement Program focused on the Caries Risk Assessment Tools. It provided a platform for interns to further enhance their knowledge and skills in prevention of dental caries. The program successfully introduced interns the Cariogram and CAMBRA as a risk assessment tool for dental caries, illustrate the interaction of caries related factors and chance to avoid caries, express caries risk graphically, recommend targeted preventive actions and the application of the same in clinical practice and educational programs

7List of Documents

S1.	Name of Documents
No	
1	Circular No- Ref. No. I.T.S-CDSR/Dean-PG Studies & Clinics/2023/040
2	List of participants
3	Geotagged photos and Non- Geotagged photos

I.T.S. CENTRE FOR DENTAL STUDIES & RESEARCHDelhi-Meerut

Road, Muradnagar, Ghaziabad-201206

Circular

I.T.S CENTRE FOR DENTAL STUDIES & RESEARCH Delhi-Meerut Road, Murad Nagar, Ghaziabad CIRCULAR Ref. No. I.T.S-CDSR/Dean-PG Studies & Clinics/2023/040 17th August, 2023 This is to inform all HOD's and faculty members that the First Module of the Interns Clinical Ascendancy and Enhancement Program for Group-B Subjects i.e Oral Medicine, Oral Pathology and Public Health Dentistry will be held on 25th & 26th August, 2023. All departments are requested to kindly send the schedule and make the necessary arrangements for the same. [Dr. Sonali Taneja] Dean -PG Studies & Clinics Copy to: Chairman Sir [By Email] Vice Chairman Sir [By Email] Secretary Sir [By Email] Director-Principal Sir [By Email] [By Email] Administrator All HOD's/Faculty Members [By Email] Head of Admission & Customer Relations [By Email] Asst. Registrar [By Email] APO [By Email] Jitender Photographer [By Email] for Geotagged photos

Interns List for Clincial Ascendancy Program 25th-26th August, 2023

	Public Health Dent	ristry	
S No	Name of the Student	Signature (25.08.23)	Signature (26.08.23)
1	Jasmine	General	Water Ko
2	Kavya Dhall	Kours	-
3	Lakshita Seth	lakshita	1akshita
4	- Manas		
5	Navmi Kumari	Nami	Noumo
6	Priyancy Agarwal	Priyancy	Prisancy
7	Priyansha Yadav	W. T.	gr. X
8	Rakshida Singh	Pakshida	Rakshida
9	Ritu Singh	Rifusinsu	Rituringly
10	Saurabh Pandey	Samabha	0.
11	Farhana Yusuf	Godina from	Lutantal
12	Mausam Dhaka	MV.	MILLEN
13	Shreyal Ponia	Surgal	shoul
14	Mahek Chugh	Mul	7
15	Pavni Kesharwani	19	W
16	Nandini Gupta	- Maryle	No dela
17	Neha Tyagi	Neva Traa'	Alalan Tima
18	Prarthana Laskar	Prarthana	But Have
19	Sarmista	and the second	Dan Lava
20	Shreya Tyagi	Sheyaya	No.
21	Tulika Srivastava	Tulke	· Showyalye
2	Rishi Soni	100	Junta













Recording of Caries Risk Assessment on the Patient



Delhi- Meerut Road, Muradnagar, Ghaziabad.UP **Department Of Prosthodontics and Oral Implantology**

REPORT

Interns Clinical Ascendancy and Enhancement Program

Group A (July, 2023)

1.General

The First Module of the Interns Clinical Ascendancy and Enhancement Program was organized by the Department of Prosthodontics and Oral Implantology, at I.T.S Dental College, Ghaziabad on 28th and 31st July, 2023.A circular dated 24.07.2023 was published for the program.

2. Objectives

The program aimed to provide a comprehensive understanding of the Digital Revolution in Fixed Prosthodontics through lectures, practical demonstrations and hands-on workshops. The primary objectives of the program were as follows:

- 1. Introduce interns to the latest advancements in Fixed Prosthodontics with a specific emphasis on digital technologies.
- 2. Familiarize interns with the principles of tooth preparation for all-ceramic or zirconia crowns.
- 3. Provide hands-on experience in Digital Impression techniques for FPD using Intra-Oral Scanners.
- 4. Enhance the knowledge and skills of interns in the application of digital tools in prosthodontic procedures.

3. About the event

The event took place over two days on 28th July and 31st July, 2023. The program encompassed a series of enlightening sessions and practical demonstrations, ensuring a well-rounded learning experience for the participants.

The program commenced with an insightful lecture on "Intra Oral Scanners," where the interns were introduced to the capabilities and applications of these advanced devices. The session

highlighted the advantages of digital impressions over traditional methods, emphasizing the importance of embracing digital technologies in contemporary prosthodontic practices.

Program also featured an in-depth lecture on the "Principles of Tooth Preparation for All Ceramic Crown." This provided the interns with essential insights into achieving optimal outcomes with all-ceramic crowns while incorporating digital techniques.

To further enhance the interns' understanding, the program included a remarkable live demonstration by the faculty on "Tooth Preparation for Zirconia Crown on Patients." Under the expert guidance of experienced prosthodontists, the interns had the unique opportunity to observe and learn from real patient cases, gaining valuable practical experience.

One of the program's highlights was the "Digital Impression Technique for Fixed Partial Dentures (FPD)" demonstration, showcasing the precision and efficiency of using Intra-Oral Scanners in creating accurate restorations. This session provided interns with a comprehensive understanding of the digital workflow in FPD fabrication.

In addition to the demonstrations on real patients, the interns also engaged in a hands-on workshop involving "Digital Impression of FPD on Typodonts" using Intra-Oral Scanners. This hands-on experience allowed the interns to practice and refine their skills in a simulated environment, building their confidence in applying digital techniques.

Furthermore, to broaden the scope of learning, the program included a special session on "Digital Impression Technique of Implants using Implant Scan Body and Intra Oral Scanner." This segment allowed the participants to gain hands-on experience in capturing digital impressions for implant restorations, enhancing their skills in this critical aspect of prosthodontic practice.

Throughout the event, the interns were guided through the intricacies of digital workflows in fixed prosthodontics, preparing them to embrace the ongoing digital revolution in dental practices. The program successfully provided a solid foundation for the interns to incorporate digital technologies seamlessly into their future prosthodontic procedures, ensuring they stay at the forefront of advancements in the field.

4.Attendees

A total of 28 students participated in the program

5. Outcome

The First Module of the Interns Clinical Ascendancy and Enhancement Program was highly successful in achieving its objectives. The attendees gained valuable insights into the Digital Revolution in Fixed Prosthodontics and were exposed to cutting-edge technologies and techniques in the field. The faculty members played a pivotal role in the success of the event. They participated enthusiastically, demonstrating a wealth of knowledge and expertise in the field of prosthodontics and digital dentistry. Their passion for the subject matter inspired the students and created a conducive learning environment.

6.Conclusion

The First Module of the Interns Clinical Ascendancy and Enhancement Program focused on the Digital Revolution in Fixed Prosthodontics, providing a comprehensive platform for 28 enthusiastic interns to expand their knowledge and skills. The program successfully introduced interns to Intra Oral Scanners, principles of tooth preparation for different crowns, and Digital Impression techniques for Fixed Partial Dentures. The practical demonstrations and hands-on exercises were instrumental in reinforcing the theoretical knowledge and preparing the interns for the challenges of modern prosthodontic practice. Overall, the program served as an excellent foundation for the interns' future endeavors in the field of Prosthodontics and Digital Dentistry.

7List of Documents

Sl.	Name of Documents
No	
1	Circular No- Ref.No.I.T.S-CDSR/Dean-PG Studies & Clinics/2023/037
2	List of participants
3	Geotagged photos and Non- Geotagged photos

Delhi-Meerut Road, Murad Nagar, Ghaziabad

CIRCULAR

Ref. No. I.T.S-CDSR/Dean-PG Studies & Clinics/2023/037

24th July, 2023

This is to inform all HOD's and faculty members that the First Module of the Interns Clinical Ascendancy and Enhancement Program for Group-A Subjects i.e Conservative, Prosthodontics and Orthodontics will be held on 28th & 31st July, 2023.

[By Email] for Geotagged photos

All departments are requested to kindly make the necessary arrangements.

Sonal Tanegar [Dr. Sonali Taneja]

Jitender Photographer

Dean -PG Studies & Clinics

Copy to:

Chairman Sir	[By Email]
Vice Chairman Sir	[By Email]
Secretary Sir	[By Email]
Director-Principal Sir	[By Email]
Administrator	[By Email]
All HOD's/Faculty Members	[By Email]
Head of Admission & Customer Relations	[By Email]
Asst. Registrar	[By Email]
APO	[By Email]

I.T.S. CENTRE FOR DENTAL STUDIES & RESEARCH Delhi-Meerut

Road, Muradnagar, Ghaziabad-201206

List of Participants

S. No	Student Name
1	Geet Kumar
2	Ritu Singh
3	Ananya Gupta
4	Arushi Chandra
5	Jasmine
6	Kalash Gupta
7	Kanchan Doliya
8	Manas
9	Pavni Kesharwani
10	Daljeet Kaur
11	Neha Tyagi Farhana Yusuf
13	Fatima Asad
	Kajal Gupta
15	Kshitiz Tyagi
16	Kumari Arya
17	L. Eileen Hoineivar Kom
18	Md Nadeem Alam
19	Adity Gupta
20	Anshika
21	Anshu Singhania
22	Ashu
23	Bhumika Sharma
24	Pulkit Kaur Basra
25	Rashi Kandpal
26	Saurabh Pandey
27	ShreyalPonia
28	Yogesh Singh



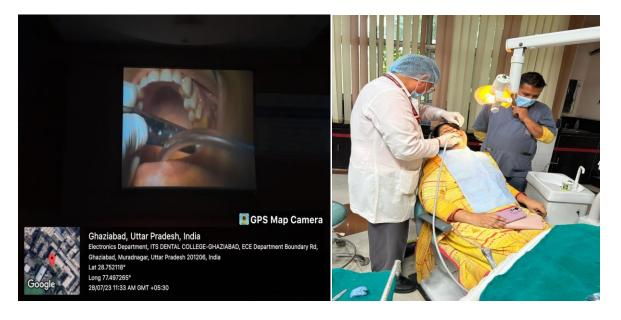
Interns Clinical Ascendancy and Enhancement Program



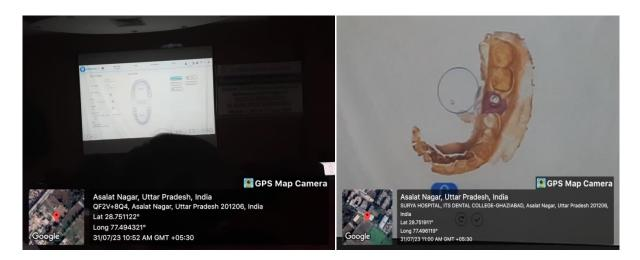
Participants



Lecture by Dr. Neeta Pasricha



Live demonstration on patient



Demonstration of the usage of Intra Oral Scanner



Hands- on workshop for the participants



Department of Prosthodontics and Oral Implantology along with the participants

Delhi-Meerut Road, Ghaziabad

CIRCULAR

Ref.No.I.T.S-CDSR/Director-Principal/2023/047

February 20th, 2023

A Post graduate training program on CBCT is being organised by "Centre for Advanced Imaging" under the aegis of Department of Oral Medicine & Radiology, I.T.S – CDSR as per the programme mentioned below. It is mandatory for all the Final Year and Second Year Post Graduates of all departments to attend the same.

BATCH	VENUE	DATES	TIME
MDS 3RD YEAR	LT – 4	23rd & 24th March, 2023	1 PM – 3 PM
MDS 2ND YEAR	LT - 4	24th & 25th April, 2023	1 PM – 3 PM

Participants - Second year and Final year MDS students of all specialities.

Objectives of this course

- Is to provide theoretical and practical training sessions in all aspects of CBCT imaging relevant to the Dental and maxillofacial region.
- To enable the participants to understand CBCT technology, its various clinical applications and to help develop skills for interpretations and enable use of the software.
- The course will be delivered by means of didactic lectures, case demonstration, hands-on case interpretations and interactive discussions.

*The learning prepartion required for the module from your side shall be informed to you one week prior to the course and course study material shall also be shared.

*Please note all participants are required to bring their fully charged Laptop with USB / Wired Mouse mandatorily on all the days

*All HOD's to ensure that no patients are appointed during this time period.

*Attendance is compulsory for the concerned post graduates for the program.

[Dr. Devi Charan Shetty]

Director-Principal

CC:

Chairman Sir [By e-mail] Vice Chairman Sir [By e-mail] Secretary Sir [By e-mail] Administrator [By e-mail] All HOD's /Sr. Professors [By e-mail] Head Admissions & Customer Relations [By e-mail] Post Graduates Students [By e-mail] Assistant Registrar /APO [By e-mail] Jitendra-Photographer [By e-mail]

I.T.S Centre for Dental Sciences & Research, Murad Nagar DEPARTMENT OF ORAL MEDICINE AND RADIOLOGY

CBCT-AN INTEGRATED POSTGRADUATE CLINICAL WORKSHOP

EVENT REPORT

13th and 15th May 2023

GENERAL

1. The CBCT module for the Post-graduates was conducted by the Department of Oral Medicine, Diagnosis and Radiology, I.T.S Dental College Ghaziabad on 13th and 15th May 2023.

OBJECTIVE

2. The objective of the Module was training of the PGs to read and interpret the CBCT images. Various case scenarios were discussed with the students using hands-on training and also highlighted relevant interpretation and to improve the PG's clinical abilities in the Imaging field.

ABOUT THE PROGRAMME

- **3.** The programme included thorough instructions on the basics of usage of CBCT software. Over two days, thorough clinical and theoretical lectures, hands-on training, and demonstration of different cases were given.
- **4.** The module on first day began with three sessions which included Introduction to CBCT by Dr. Roopika Handa, CBCT in Oral Implantology by Dr. Akshay Rathore, CBCT in Maxillofacial pathology by Dr. Anuradha Yadav and Imaging of Endo-Perio lesions by Dr. Akshi Choudhary.
- **5.** The second day session included CBCT in Oral Surgery by Dr. Anuradha Yadav, CBCT in Endodontics by Dr. Akshay Rathore and CBCT in Orthodontics & Periodontics by Dr. Akshi Choudhary.

ATTENDEES

- **6.** The following is the number of attendees in the lecture:
 - a. Total Number of PGs who attended the programme : 40 (2nd Year PGs)
 - b. Total Number of Faculty who organised the programme: 04

LECTURE CONTENT

DAY 1:

SESSION 1: INTRODUCTION TO CBCT- Dr. Roopika Handa

SESSION 2: CBCT IN ORAL IMPLANTOLOGY - Dr. Akshay Rathore

SESSION 3: CBCT IN MAXILLOFACIAL PATHOLOGY - Dr. Anuradha Yadav

DAY 2:

SESSION 1: CBCT IN ORAL SURGERY – Dr. Anuradha Yadav

SESSION 2: CBCT IN ENDODONTICS- Dr. Akshay Rathore

SESSION 3: CBCT IN ORTHODONTICS & PERIODONTICS – Dr. Akshi Chaudhary

OUTCOME

The module was highly appreciated and was attended by 40 PGs; all of them participated with great enthusiasm. The depth and dire requirement of CBCT modality in various branches of dentistry and to understand the sensitivity of the cases through CBCT was acknowledged by the participants.

CONCLUSION

The module was concluded with a vote of thanks to Director-Principal Sir, "Dr. Devi Charan Shetty" and Dean PG Dr. Sonali Taneja Ma'am. The motivation for these modules on CBCT training for Post-graduates was derived from our Honorable Chairman Sir, "Dr. R.P. Chadha" and Vice Chairman Sir, "Sh. Arpit Chadha."

The entire participants were accorded with participation certificate of the Hands on workshop module.

PG CBCT MODULE 2023





Delhi-Meerut Road, Murad Nagar, Ghaziabad

CIRCULAR

Ref. No. I.T.S-CDSR/Dean-PG Studies & Clinics/2023/034

17th July, 2023

In continuation to the previous circular No. I.T.S-CDSR/Dean-PG Studies & Clinics/2023/31 June 26th, 2023 regarding P.G Short Posting for MDS IInd year Batch (2021-24). In this regard, this is to inform you that the P.G Short Clinical Posting Module which were to be resumed from 10th July, 2023 due to Kanwar Yatra. It will now resume from 24th July, 2023 (Monday).

Please be notified that the schedule and sequence of postings remains the same as circulated before (copy of circular and revised schedule attached).

[Dr. Sonali Taneja]

Dean -PG Studies & Clinics

Tanega

Copy to:

The Director-Principal

[By Email]

All HOD's/Incharges

[By Email]

All MDS Hnd year Students

[By Email]

I.T.S Centre for Dental Studies & Research

Delhi-Meerut Road, Ghaziabad

Circular

Ref.No.I.T.S-CDSR/Director-Principal/2023/063

27th February, 2023

The College has decided to start a **short posting** from 13th March, 2023 for the Second year **Post-Graduate Students** to other departments with the aim of providing them clinical exposure/training in all the specialties and enhance their clinical skills. A schedule for the same has been prepared and attached herewith.

- Each second year post-graduate of every department will go to all the other departments as per the schedule attached.
- The postgraduates of each department have been divided into two batches: Batch A and Batch B. Batch A will comprise of students from Roll No.1-3 and Batch B comprises of students from Roll No. 4-6.
- Each Batch will be posted for 3 days in a week from Monday to Wednesday to the various departments according to the roster. The posting will be from 10:00AM - 01:30 PM. The student can come back to their respective departments from 1:30 PM onwards to attend to their patients.
- The remaining 3 days i.e. Thursday to Saturday, the students will be posted in their parent department but can finish their pending quota of the posting if any.
- Lectures/discussions can be held together for both the batches A & B of one department during the morning session on the first day of the posting. Two lectures of a maximum duration of 45 minutes each can be taken.
- At the end of the day the postgraduates should get their Log book/ Quota signed by the concerned Head of the Department.
- The PG teaching program (seminars/JC's/ case presentations etc.) of the departments shall be held as per schedule till 10:00 a.m. before the posting time.
- Head of the Departments to kindly ensure the posting is conducted/ monitored by senior faculty.
- At the end of all the postings, a certificate with grading will be awarded to the student.

All HOD's are requested to kindly send the day wise program schedule to the undersigned latest by 6th March, 2023.

[Dr. Devi Charan Shetty] Director-Principal

Copy to:

Chairman Sir [By Email] Vice Chairman Sir [By Email] Secretary Sir [By Email] Administrator [By Email] All HOD's/ Faculty Members [By Email] Head Admissions & Customer Relations [By Email] Asst. Registrar [By Email] APO [By Email] All MDS students [By Email]

ROSTER FOR CLINICAL POSTINGS (BATCH 2021 - 2024) WITH EFFECT FROM 13th MARCH 2023

Name of the Department	WK-1	WK-2	WK-3	WK-4	WK-5	WK-6	WK-7	WK-8	WK-9	WK-10	WK-11	WK-11	WK-11	WK-12	WK-12	WK-12
Date	13.03.23- 15.03.23	20.03.23-22.03.23	27 .03.23-29.03.23	03.04.23- 05.04.23	24.07.23- 26.07.23	31.07.23- 02.08.23	07.08.23 09.08.23	14.08.23 & 16.08.23 17.08.23	21.08.23- 23.08.23	28.08.23	29.08.23	30.08.23	04.09.23	05.09-23	06.09.23	11.09.23
Batch	A	В	A	В	A	В	A	В	A	В	Α	Α	A	В	В	В
CONS	Prostho	Prostho	Oral Surgery	Oral Surgery	Perio	Perio	Ortho	Ortho	Pedo	Pedo	Omr	Oral Path	Comm	Omr	Oral Path	Comm
PROSTHO	Oral Surgery	Oral Surgery	Perio	Perio	Ortho	Ortho	Pedo	Pedo	Cons	Cons	Oral Path	Comm	Omr	Oral Path	Comm	Omr
ORAL SURGERY	Perio	Perio	Ortho	Ortho	Pedo	Pedo	Cons	Cons	Prostho	Prostho	Comm	Omr	Oral Path	Comm	Omr	Oral Path
PERIO	Ortho	Ortho	Pedo	Pedo	Cons	Cons	Prostho	Prostho	Oral Surgery	Oral Surgery	Omr	Oral Path	Comm	Omr	Oral Path	Comm
ORTHO	Pedo	Pedo	Cons	Cons	Prostho	Prostho	Oral Surgery	Oral Surgery	Perio	Perio	Oral Path	Comm	Omr	Oral Path	Comm	Omr
PEDO	Cons	Cons	Prostho	Prostno	Oral Surgery	Oral Surgery	Perio	Perio	Ortho	Ortho	Comm	Omr	Oral Path	Comm	Omr	Oral Path
	Batch A+B	Batch A+B	Batch A+B	Batch A+B	Batch A+B	Batch A+B	6 8									
OP	Cons	Prostho	Oral Surgery	Perio	Ortho	Pedo										
	Batch A+B	Batch A+B	Batch A+B	Batch A+B	Batch A+B	Batch A+B									-	
COMM	Prostho	Oral Surgery	Perio	Ortho	Pedo	Cons										
	Batch A+B	Batch A+B	Batch A+B	Batch A+B	Batch A+B	Batch A+B									NATE OF	
OMR	Oral Surgery	Perio	Ortho	Pedo	Cons	Prostho										

Dept name in capital small letters indicates whose students will be going Dept name in small letters indicates where the students will go Batch A= Roll nos. 1-3.
Batch B= Roll nos 4-6

Batch A+B= total students of the batch

Sound James

ROSTER FOR CLINICAL POSTINGS (BATCH 2021 - 2024) WITH EFFECT FROM 13th MARCH 2023

Name of the Department	WK-1	WK-2	WK-3	WK-4	WK-5	WK-6	WK-7	WK-8	WK-9	WK-10	WK-11	WK-11	WK-11	WK-12	WK-12	WK-12
Date	13.03.23- 15.03.23	20.03.23- 22.03.23	27.03.23- 29.03.23	03.04.23- 05.04.23	10.04.23- 12.04.23	17.04.23- 19.04.23	24.04.23 26.04.23	01.05.23- 03.05.23		THE RESERVE OF THE PARTY OF THE	22.05.23	23.05.23	24.05.23	29.05.23	30.05-23	31.05.23
Batch	A	В	Α	В	Α	В	Α	В	Α	В	Α	Α	Α	В	В	В
CONS	Prostho	Prostho	Oral Surgery	Oral Surgery	Perio	Perio	Ortho	Ortho	Pedo	Pedo	Omr	Oral Path	Comm	Omr	Oral Path	Comm
PROSTHO	Oral Surgery	Oral Surgery	Perio	Perio	Ortho	Ortho	Pedo	Pedo	Cons	Cons	Oral Path	Comm	Omr	Oral Path	Comm	Omr
ORAL SURGERY	Perio	Perio	Ortho	Ortho	Pedo	Pedo	Cons	Cons	Prostho	Prostho	Comm	Omr	Oral Path	Comm	Omr	Oral Path
PERIO	Ortho	Ortho	Pedo	Pedo	Cons	Cons	Prostho	Prostho	Oral Surgery	Oral Surgery	Omr	Oral Path	Comm	Omr	Oral Path	Comm
ORTHO	Pedo	Pedo	Cons	Cons	Prostho	Prostho	Oral Surgery	Oral Surgery	Perio	Perio	Oral Path	Comm	Omr	Oral Path	Comm	Omr
PEDO	Cons	Cons	Prostho	Prostho	Oral Surgery	Oral Surgery	Perio	Perio	Ortho	Ortho	Comm	Omr	Oral Path	Comm	Omr	Oral Path
	Batch A+B	Zeon III		RILL					-0.5							
OP	Cons	Prostho	Oral Surgery	Perio	Ortho	Pedo										
	Batch A+B	Fine		11 = 219		How										
COMM	Prostho	Oral Surgery	Perio	Ortho	Pedo	Cons										
	Batch A+B															
OMR	Oral Surgery	Perio	Ortho	Pedo	Cons	Prostho							T di			

Dept name in capital small letters indicates whose students will be going Dept name in small letters indicates where the students will go Batch A= Roll nos. 1-3.
Batch B= Roll nos 4-6
Batch A+B= total students of the batch

Ms